# Minor Bodies

# in the Planetary System

### Hermann Boehnhardt

MPI for Solar System Research

Katlenburg-Lindau

# **Some Basics**

Ecliptic	plane of the Earth orbit around the sun projected into the solar system and sky
Astronomical Unit	mean distance Earth – Sun (149.6 10 <sup>6</sup> km)
Inclination	angle of orbital plane to Ecliptic
Obliquity	angle of rotation axis and orbital plane
Elongation	angle between Sun and planet as seen from observer (Earth), greatest elongation (inner planets only)
Opposition	planet and Sun are seen with elongations close to 180 deg (outer planets only)

0 deg (upper/lower conjunction)

planet and Sun are seen with elongation close to

Conjunction

# The Planetary System - Overview

# • Ingredients:

- Sun: central star
- Planets: Mercury, Venus, Earth, Mars, Jupiter,
   Saturn, Uranus, Neptune
- Moons and rings: 6 planets with moons and moonlets, 4 planets with rings or ringlets
- Minor bodies: Dwarf planets, Asteroids,
   Transneptunian Objects, Comets,
- The rest: *meteorites*, dust, solar wind

## **Benchmarks**

**Dimensions:** solar system extension ~ 100000AU planetary system extension ~ 0.4-32/50/1000/100000AU

• **Geometry:** flat disk close to Ecliptic and equator of the Sun (<50AU)

• **Masses:** 1+0.0015 solar masses (mostly concentrated in the Sun)

Angular momentum: mostly in planets (due to large distances)

close to photosphere of the Sun reflex motion of the Sun indicates presence of planet(s)  $\rightarrow$  detection of Jupiter around the Sun through radial velocity shift of photospheric lines of the Sun amplitude  $\delta v = 2\pi R_0/U_{Jup}$ 

 $R_0 = Sun radius (700000km)$ 

 $U_{J_{III}}$  = orbit period of Jupiter (11.8y)

→ δv ~10 m/s (over 11.8y)
measurement accuracy ~ few m/s (HD spectrographs)
problem is orbital period

#### **Basic Physics**

Planck's law

$$B(\lambda) = (2hc^2/\lambda^5) / [exp(hc/(2\pi\lambda kT) - 1]$$

Wien's law

$$\lambda_{max} T = 2880 [\mu mK]$$

Energy balance

$$F_0/r^2 \pi R^2 (1-A) = \sigma T^4 4\pi R^2$$

Surface temperature (atmosphereless)

$$T = (1-A)^{1/4} 273 r^{1/2}$$
 (fast rotator)

$$T = (1-A)^{1/4} 324 r^{1/2}$$
 (slow rotator)

#### → snowline (T<273K): somewhere in asteroid belt

 $\lambda$  = wavelength

 $\Lambda_{\text{max}}$  = wavelength of radiation maximum

T = temperature

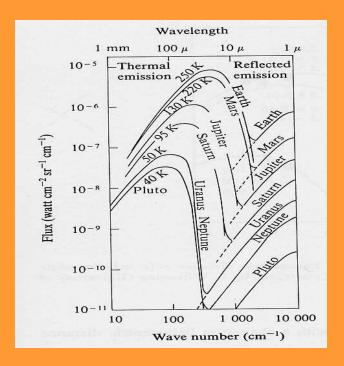
h, c, σ, k = Planck const, speed of light, Stefan const, Boltzmann const,

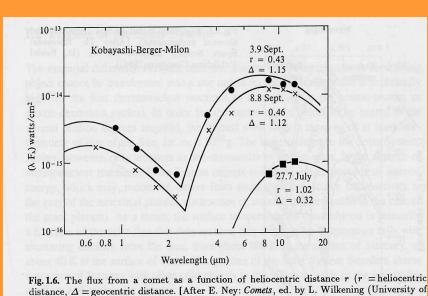
A = surface albedo

R = body radius

 $F_0 =$ solar flux at 1 AU

r = distance from the Sun





Arizona Press, Tucson 1982)]

# **Bodies with and without atmosphere**

Criterium for possible stable atmosphere:

(1) 
$$E_{kin}(gas) < E_{pot}(gas)$$
  
 $v^2 < v^2_{escane} = 2 \gamma m / R$ 

(2) Mean velocity of gas  $\underline{v}^2 = 2 \text{ G T } / \mu$ 

$$\rightarrow$$
 (m  $\mu$ ) / (R T) < G /  $\gamma$ 

**Sequence of stability of atmosphere:** Jupiter − Saturn, Neptune, Uranus, Earth, Venus, Mars, Pluto, Triton, Titan → other bodies without atmosphere

γ = gravity constant
 m,R = body mass, radius
 G = gas constant
 T = gas temperature
 μ = mean molecular weight

## **Orbits**

- *Ellipse*, parabola, hyperbola
- Newtonian 2-body solution ~ good approximation
  - Orbit plane defined by

I = inclination (to Ecliptic/equator)

 $\Omega$  = argument of ascending node

Dynamics defined by

$$r = a (1-e^2) / (1+e \cos v)$$
 (Ellipse)

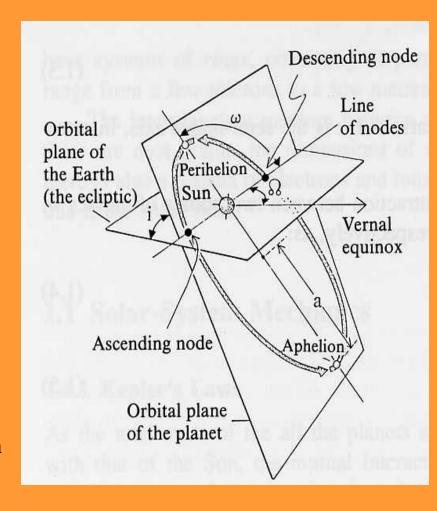
r = length of radius vector a = semi-major axis

e = eccentricity

v = true anomaly (angle between perihelion and actual orbit position as seen from central body)

Location of orbit in plane defined by

 $\omega$  = argument of perihelion (angle between  $\Omega$ 



• time dependance r = r(t)

$$\cos v = (\cos E - e) / (1-e \cos E)$$

 $E = M - e \sin E$ 

$$\mathbf{M} = \mathbf{n} \left( \mathbf{t} - \mathbf{T}_{D} \right)$$

E = excenttic anomaly

M = mean anomaly

 $T_p$  = time of perihelion

n = mean motion rate

- Kepler's law 1+2+3
  - (1) Orbit = ellipse with the Sun in one focus
  - (2)  $r^2 dv/dt = G$  $G^2 = a(1-e^2)/[\gamma (M_0+m)]$
  - (3)  $P^2/a^3 = \gamma (M_0 + m)/4\pi^2$

P = orbital period

M<sub>0</sub>= solar mass

m = planet's mass

 $\gamma$  = gravity constant

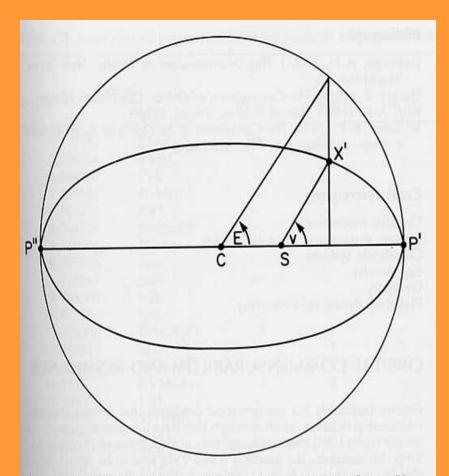


Figure O7 The true orbit seen face-on. The Sun S is at a focus. P' and P" are the perihelion and aphelion points. The ratio CS/CP' is the eccentricity e. The perihelion distance SP' is q = a(1 - e). The aphelion distance SP" is Q = a(1 + e). The circumscribing circle is the auxiliary circle. When the true planet is at X', its true anomaly is v and its eccentric anomaly is E.

# **Overview Tables of the Planets**

TABLE I Planetary Orbits<sup>a</sup>

Planet	Semimajor axis (AU)	Eccentricity	Inclination (°)	Period (years)	
Mercury	0.38710	0.205631	7.0048	0.2408	
Venus	0.72333	0.006773	3.3947	0.6152	
Earth	1.00000	0.016710	0.0000	1.0000	
Mars	1.52366	0.093412	1.8506	1.8807	
Jupiter	5.20336	0.048393	1.3053	11.856	
Saturn	9.53707	0.054151	2.4845	29.424	
Uranus	19.1913	0.047168	0.7699	83.747	
Neptune	30.0690	0.008586	1.7692	163.723	
Pluto	39.4817	0.248808	17.1417	248.02	

<sup>&</sup>lt;sup>a</sup> J2000, Epoch: January 1, 2000

← dwarf planet

TABLE III
Physical Parameters for the Sun and Planets

Name	Mass (kg)	Equatorial radius (km)	Density (g cm <sup>-3</sup> )	Rotation period	Obliquity (°)	Escape velocity (km sec <sup>-1</sup> )
Sun	$1.989 \times 10^{30}$	696,000	1.41	24.65-34 days	7.25*	617.7
Mercury	$3.302 \times 10^{23}$	2,439	5.43	58.646 days	0	4.43
Venus	$4.868 \times 10^{24}$	6,051	5.20	243.018 days	177.33	10.36
Earth	$5.974 \times 10^{24}$	6,378	5.52	23.934 hr	23.45	11.19
Mars	$6.418 \times 10^{23}$	3,396	3.93	24.623 hr	25.19	5.03
Jupiter	$1.899 \times 10^{27}$	71,492	1.33	9.925 hr	3.08	59.54
Saturn	$5.685 \times 10^{26}$	60,268	0.69	10.656 hr	26.73	35.49
Uranus	$8.683 \times 10^{25}$	25,559	1.32	17.24 hr	97.92	21.33
Neptune	$1.024 \times 10^{26}$	24,764	1.64	16.11 hr	28.80	23.61
Pluto	$1.32 \times 10^{22}$	1,170	2.1	6.387 days	119.6	1.25

<sup>&</sup>lt;sup>a</sup> Solar obliquity relative to the ecliptic.

← dwarf planet

# **Asteroids**

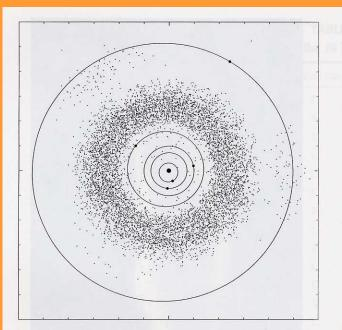
## Summary

- Asteroids = remnants from formation disk between Mars and Jupiter
- irregular shape except large ones
- Did not make it to form a planet (Jupiter influence)
- Continuous loss of asteroids from belt
- Kirkwood gaps = gravitational scattering by Jupiter
- Hirayama families = collision groups
- Taxonomy classes = differentiated bodies
- Solar distance distribution of taxonomic classes with signature from formation period

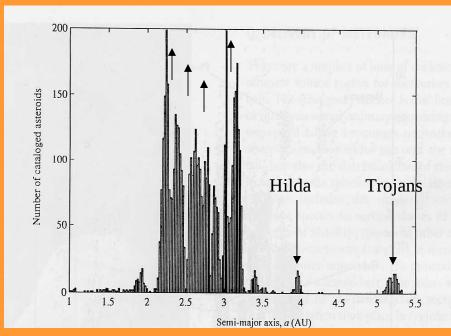
#### **Orbits**

#### Asteroid belt:

- largest concentration betweenMars and Jupiter
- much lower at other (larger&smaller) distances
- within asteroid belts gaps with low number density
  - → Kirkwood gaps
- Gaps are located at integer-ratio resonances between asteroid and Jupiter revolution periods
   Resonance effects: Jupiter increases eccentricity of asteroids when in resonance orbit, short life time of objects in resonance orbits
  - → asteroid becomes planet crossing and is at high risk to collide with terrestrial planets



**FIGURE 3** Positions projected onto the ecliptic plane for October 4, 2000 of the planets Mercury through Jupiter and 7722 numbered asteroids with accurately known orbits. (Copyright 1998 Institute for Remote Exploration.)



- Exception 1: Hilda group is in 3:2 resonance with Jupiter dynamically this resonance has a long lifetime, i.e. asteroids will be collected here
- Exception 2: Trojans are in 1:1 orbit with Jupiter and remain associated with the two stable Lagrangian points (~60° ahead or behind Jupiter)
  - → solar system application of restricted three-body problem equal side triangle Sun-Jupiter-Trojan is a dynamically stable configuration

Trojans at other planets: Earth, Mars & Neptune have Trojan-type asteroids

Planet crossers: Amor group = Mars crossers

Apollo group = Earth crossers with a > 1 AU

Aten group= Earth crossers with a < 1 AU

Planet crossers do not have very long lifetime due to the high probability to become

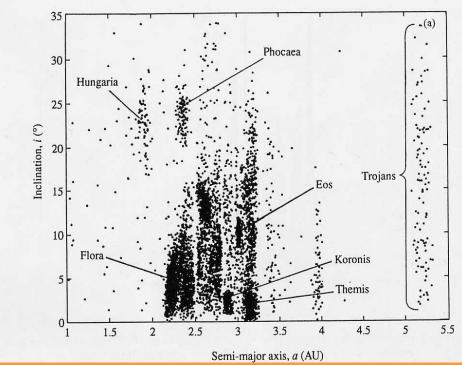
- either scattered by planet in very different orbit or
- to collide with the planet

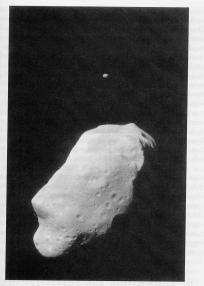
#### Collision families:

- Clustering of asteroid orbits with certain orbital parameters
   (a,i) or (a,e) groups
  - → Hirayama families
- Collision families
- Family members may have different taxonomic properties since they can originate from different part of possibly differentiated bodies by the collision event (for instance from the crust S-type, from the core M type)

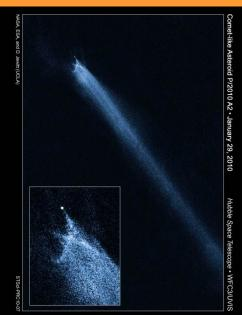
#### Double asteroids:

- Double asteroids exist
   (first discovery: Ida+Dactyl discovered by GALILEO probe during flyby)
- Formation through impact (?)
   through rotational
   break-up
   (small ones only)







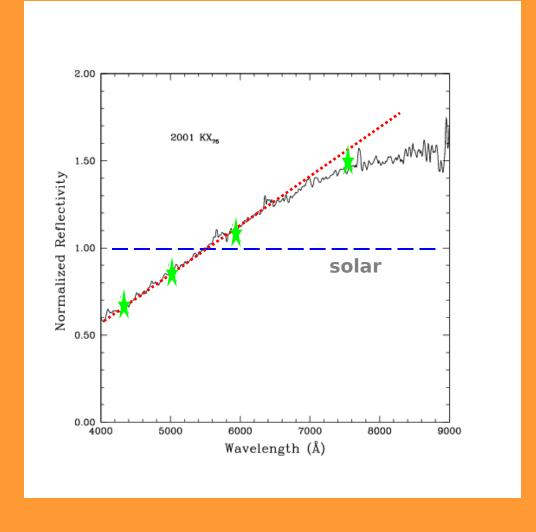


## **Reflectance spectroscopy**

#### Recipe:

- take object spectrum
- take solar analogue spectrum
- divide the two spectra
- → intrinsic spectrum of the object solar = flat without slope gradient = diverse object continuum absorption/emission = object specific materials

(works also for photometry)



#### **Composition/Taxonomy**

- Classification scheme based on telescopic (reflectance spectroscopy and/or photometry) and (few) flyby observations, first in-situ/lab analysis available (Hayabusa sample small)
- <u>Main taxonomic classes</u> (more classes exist, see table):
  - Indications/examples for differentiation of the internal structure of asteroids exists, however also for non-differentiation

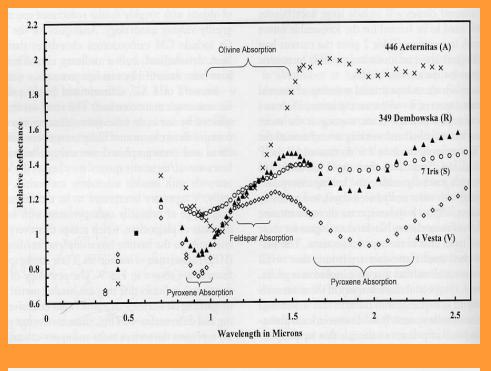
**Note:** similarities between asteroid and meteorite spectra are used for classification and identification of surface materials

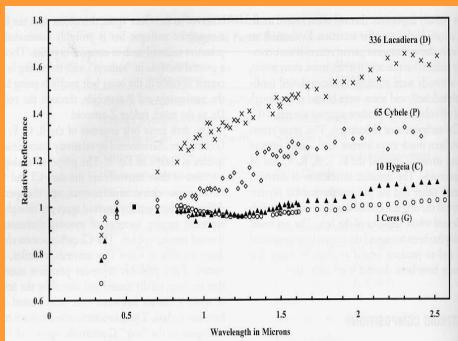
- A, S, V, R types: pyroxene and olivine absorptions
  - → silicate/basaltic bodies, heated material from early period of the Sun could come from mantle of a differentiated body

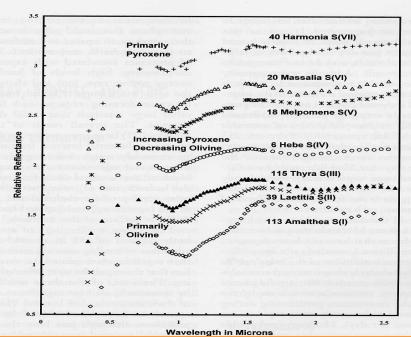
- E, M, T types: metal-rich absorptions
  - → from inner metal core or mantle of differentiated body (wet hydrated, dry -anhydrous)
- C, D, G, P types: carbon+organics, low albedo objects, mostly featureless
  - → primitive material in two forms:

(wet - dry)

- Taxonomic class distribution in belt:
  - Non-uniform
    - Primitive classes in outer part
    - Silicate metal-rich classes in center and inner belt







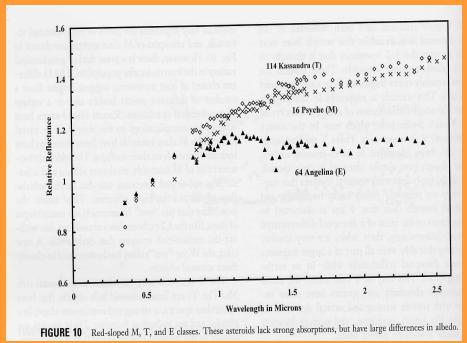
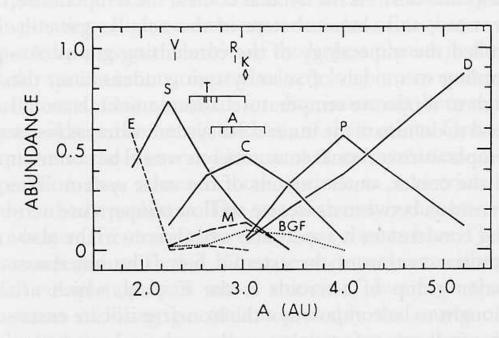


TABLE II Meteorite Parent Bodies

Asteroid class	Inferred major surface minerals	Meteorite analogues		
z	Organics + anhydrous silicates? (+ice??)	None (cosmic dust?)		
D	Organics + anhydrous silicates? (+ice??)	None (cosmic dust?)		
P	Anhydrous silicates + organics? (+ice??)	None (cosmic dust?)		
C (dry)	Olivine, pyroxene, carbon (+ice??)	"CM3" chondrites, gas-rich/blk chondrites?		
K	Olivine, orthopyroxene, opaques	CV3, CO3 chondrites		
Q	Olivine, pyroxene, metal	H, L, LL chondrites		
C (wet)	Clays, carbon, organics	CI1, CM2 chondrites		
В	Clays, carbon, organics	None (highly altered CI1, CM2??)		
G	Clays, carbon, organics	None (highly altered CI1, CM2??)		
F	Clays, opaques, organics	None (altered CI1, CM2??)		
W	Clays, salts????	None (opaque-poor CI1, CM2??)		
V	Pyroxene, feldspar	Basaltic achondrites		
R	Olivine, pyroxene	None (olivine-rich achondrites?)		
A	Olivine	Brachinites, pallasites		
M	Metal, enstatite	Irons (+EH, EL chondrites?)		
Т	Troilite?	Troilite-rich irons (Mundrabilla)?		
E	Mg-pyroxene	Enstatite achondrites		
S	Olivine, pyroxene, metal	Stony irons, IAB irons, lodranites, windon- ites, siderophyres, ureilites, H, L, LL chon drites		

#### • Taxonomic class distribution in belt:

- Non-uniform
  - Primitive classes in the outer part of the belt
  - Silicate metal-rich classes in center and inner belt
- Scenario: differentiation of object interior possible in inner belt due to heating by the early Sun (T-Tauri phase), some larger asteroids in central zone of the belt may have developed molten interiors due to gravitational/radioactive heating



**FIGURE 7** Distribution of taxonomic classes from Bell *et al.* (1989). (Courtesy of University of Arizona Press.)

#### **Collision Effects**

- <u>Impact craters:</u> exists in flyby images
  - Regolith surface
  - impact events seen in asteroid belt
- Simulation conclusions:
  - Only large objects survive mostly ,unaffected from bombardment
  - Smaller objects (radius < 300km) experienced intense collisional evolution
    - Disruption
    - Re-accretion due to self gravity
      - → loose rubble piles high porosity and low density
    - Higher rotation rates from impact events
    - Very small bodies (< 1km) suffer from rotational break-up due to YORP effect

#### **Asteroids&other bodies**

#### Meteorite link:

- Orbit similarity
   meteorites originate in parts –
   from asteroids
- Spectrum similarity
  - → indirect evidences, but with very useful conclusions

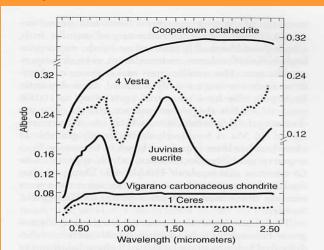


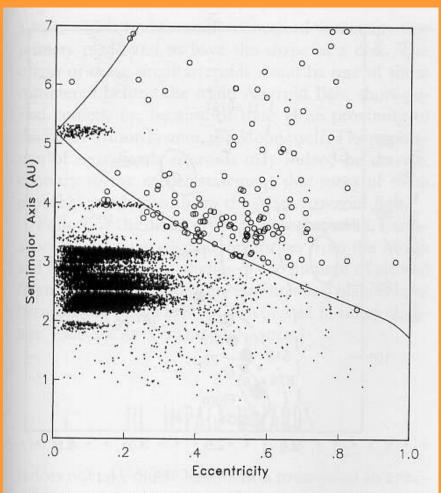
FIGURE 16 Spectral reflectances of the Coopertown IIIE coarse octahedrite, Juvinas eucrite and V-class asteroid 4 Vesta, and Vigarano C3V chondrite and G-class asteroid 1 Ceres. The albedo scale for all but Coopertown is on the left; that for Coopertown is on the right. Solid lines delineate meteorite spectra and dashed lines define asteroid spectra. (Courtesy of Dr. Lucy-Ann McFadden, University of Maryland.)

#### • Comet link:

#### -Orbit similarity

Tisserand constant of orbit as invariance parameter

$$a_j/a + 2 (a/a_j (1-e^{-2}))^{1/2} \cos i = C$$



**FIGURE 6** Graph of the Tisserand invariant. The solid line represents the Tisserand invariant with a value of 3. (Graph provided by Jeff Bytof, Jet Propulsion Laboratory, Pasadena, Calif.)

#### Radar image of 2000 PH5



#### Sizes, Shapes, Rotation

#### • Sizes:


- 1000km  $\rightarrow$  m  $\rightarrow$  mm etc.
- Only a few ones > 500km diameter
- Size distribution N versus mass m:  $N(m) \sim m^{-3}$ 
  - → indicative for collision dominated size distribution

#### • Shapes:

- Irregular except largest ones(spacecraft + radar + lightcurves)
- Triaxial eelipsoids

#### • Rotation:

- Fast rotators more frequent (irregular periodic lightcurves)
  - → in agreement with collision scenario, but strong bias from observations (long periods need longer observing time)











# **Meteorites**

# Summary

- Differentiated (associated with asteroids) and undifferentiated (primitive) meteorites
- Chondrites: ,uniform' age  $4.6\ 10^9\ y$  = age of the solar system
- Solar composition (except volatile elements)
- Organics found (L aminoacids)
- Some isotopic peculiarities indicate nonuniform mixture of solar nebula




Meteorite with crust

Only the upper few cms are heated during entry in the atmosphere, the interior remains at deeply frozen temperature

Mars meteorite (SNC)

With signature of atmospheric ablations








Meteorites in the sky and hitting a car


Allende meteorite


FIGURE 5 (continued)

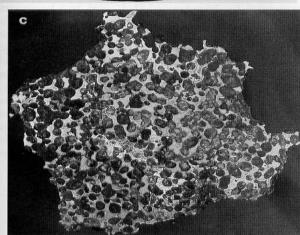


Large meteoroids: Alovae, a fireball (shown by arrow) of an 80 m object with estimated mass of 1 MTanne, that apparently shipped our of the atmosphere, observed on August 10, 1972 moving left to right over Grand Etron National Park (Photo courtery of Dennis Milton) Below, the 1-km diameter Meteor Crater in Arizona formed by the explosive impact of the Canyon Diablo IA octahedrite meteoroid about 50 ka ago. (Photo courtery of Allan E. Morton)












## <u>Meteorite - Types</u>

Chondrites
(spherical
chondrules are
present)
undifferentiated

Achondrites differentiated

Nickel-Iron differentiated



Tectides
terrestrial molten impact ejecta
not considered

#### **Classification**

• <u>Differentiated meteorites:</u> contain processed material, i.e. were part of a larger differentiated body and became meteorite as a collision product

Iron (4 %), Stony-Iron (1%), Achondrites (9%) molten core, mantle-crust, crust of asteroids

- → differentiated meteorites have a clear link to asteroids
- Widmanstätten pattern in iron meteorites: Ni content determines crystalisation
  - → zones have different Ni content and crystallised at different times
- <u>Undifferentiated meteorites:</u> most original, unprocessed material from Solar System formation or before, chondrite types classified by iron content


normal Chondrites (81 %), carbonaceous Chondrites (5 %)

chondrule: spherical inclusion of silicate (olivine etc.) in surrounding matrix, created by melting and rapid cooling (re-crystallisation at ~1600K) process at zero gravity

→ either during early phase of the Sun or existent already before formation of the solar system (interstellar grains)

matrix material is produced by gentle aggregation of molecules at surface in space (surface reactions in cold environment under high energy radiation

→ formation of complex - also organic - molecules)



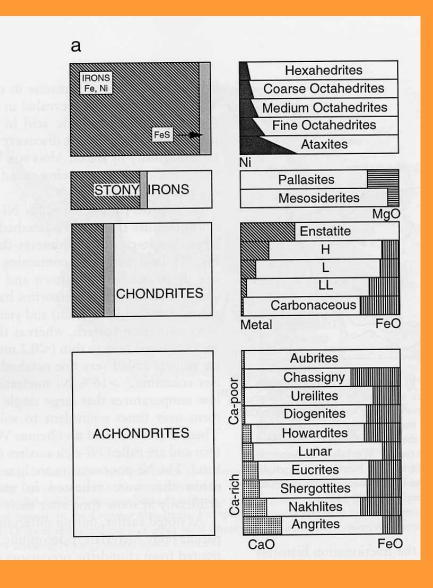


TABLE III

Average Chemical Compositions and Elemental Ratios of Carbonaceous and Ordinary Chondrites and Eucrites

Species <sup>a</sup>	C1	C2M	C3V	Н	L	LL	EUC
SiO <sub>2</sub>	22.69	28.97	34.00	36.60	39.72	40.60	48.56
TiO <sub>2</sub>	0.07	0.13	0.16	0.12	0.12	0.13	0.74
Al <sub>2</sub> O <sub>3</sub>	1.70	2.17	3.22	2.14	2.25	2.24	12.45
Cr <sub>2</sub> O <sub>3</sub>	0.32	0.43	0.50	0.52	0.53	0.54	0.36
Fe <sub>2</sub> O <sub>3</sub>	13.55						
FeO	4.63	22.14	26.83	10.30	14.46	17.39	19.07
MnO	0.21	0.25	0.19	0.31	0.34	0.35	0.45
MgO	15.87	19.88	24.58	23.26	24.73	25.22	7.12
CaO	1.36	1.89	2.62	1.74	1.85	1.92	10.33
Na <sub>2</sub> O	0.76	0.43	0.49	0.86	0.95	0.95	0.29
K <sub>2</sub> O	0.06	0.06	0.05	0.09	0.11	0.10	0.03
$P_2O_5$	0.22	0.24	0.25	0.27	0.22	0.22	0.05
H <sub>2</sub> O <sup>+</sup>	10.80	8.73	0.15	0.32	0.37	0.51	0.30
$H_2O^-$	6.10	1.67	0.10	0.12	0.09	0.20	0.08
$Fe^0$		0.14	0.16	15.98	7.03	2.44	0.13
Ni			0.29	1.74	1.24	1.07	0.01
Co			0.01	0.08	0.06	0.05	0.00
FeS	9.08	5.76	4.05	5.43	5.76	5.79	0.14
C	2.80	1.82	0.43	0.11	0.12	0.22	0.00
S (elem)	0.10						
NiO	1.33	1.71					
CoO	0.08	0.08					
NiS			1.72				
CoS			0.08				
SO <sub>3</sub>	5.63	1.59					
CO <sub>2</sub>	1.50	0.78					
Total	98.86	99.82	99.84	99.99	99.99	99.92	100.07
$\Sigma$ Fe	18.85	21.64	23.60	27.45	21.93	19.63	15.04
Ca/Al	1.08	1.18	1.10	1.11	1.12	1.16	1.12
Mg/Si	0.90	0.89	0.93	0.82	0.80	0.80	0.19
Al/Si	0.085	0.085	0.107	0.066	0.064	0.062	0.290
Ca/Si	0.092	0.100	0.118	0.073	0.071	0.072	0.325
Ti/Si	0.004	0.006	0.006	0.004	0.004	0.004	0.0019
ΣFe/Si	1.78	1.60	1.48	1.60	1.18	1.03	0.66
ΣFe/Ni	18.12	16.15	16.85	15.84	17.73	18.64	
Feº/Ni			9.21	5.67	2.29		
Fe <sup>0</sup> /ΣFe			0.58	0.32	0.12		

 $^{\circ}\Sigma Fe$  includes all iron in the meteorite whether existing in metal (Fe°), FeS, iron silicates as Fe²+ (FeO), or Fe³+ (Fe₂O₃). The symbol H₂O⁻ indicates loosely bound (adsorbed?) water removable by heating up to 110°C; H₂O+ indicates chemically bound water that can be lost only above this temperature. (Data courteously provided by Dr. E. Jarosewich, Smithsonian Institution.)

Note: almost all meteorites contain iron

First check: magnetism of probe

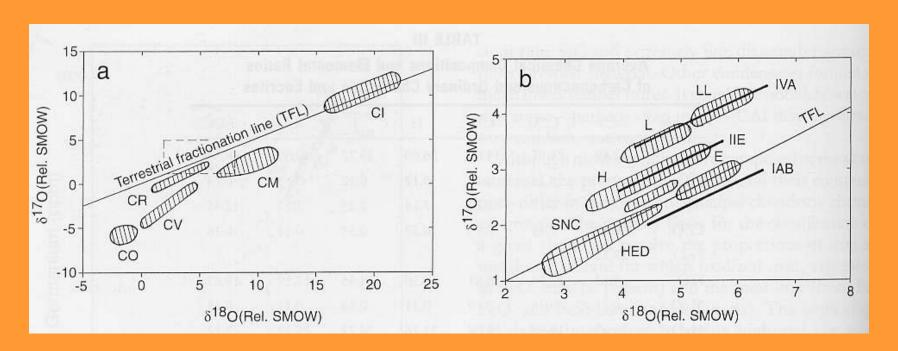
Verification: spallation isotope

Composition of chondrites is dominated by SiO<sub>2</sub>, Fe<sub>2</sub>O<sub>3</sub> and MgO

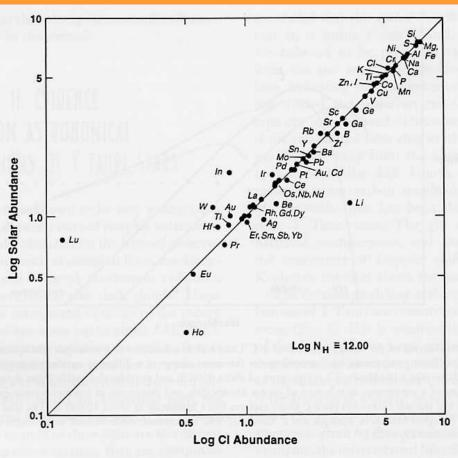
#### Oxygen Isotopics & Solar Chemistry

#### Oxygen Isotopics

- Concept: mass-dependent process involving O will create <sup>17</sup>O/<sup>18</sup>O content with ratio <sup>1</sup>/<sub>2</sub> (mass-fractionation: slow process with minor but measurable effects)
- Earth, moon, many chondrites and some achondrites on ½ fractionation line
- Some other chondrites deviate
  - → solar system was created from a non-heterogenuous (O) isotopic mixture (most likely of pre-solar origin)



- <u>Isotopic composition CI to solar photosphere:</u>
  - Overall isotopic composition of CI chondrites is basically identical to solar photosphere (with some exceptions: gaseous and light elements, small deviations for mass-fractionation)



**FIGURE 7** Elemental abundances in the solar photosphere are shown on a log-log plot versus those abundances measured in the CI carbonaceous chondrites. The abundances are normalized to  $10^{12}$  hydrogen atoms: log  $N_{\rm H}=12.00$ . The remarkable 1:1 correspondence displayed for all but the most volatile elements is strong evidence for the creation of the CI meteorites out of unfractionated solar material, as well as for the essential homogeneity of the solar nebula. (Even some of the deviations are well understood. For instance, lithium in the Sun is low relative to CI abundances because lithium has been destroyed by nuclear reactions in the Sun.)

#### **Organics & Hydration**

#### • Organics (carbonageous chondrites):

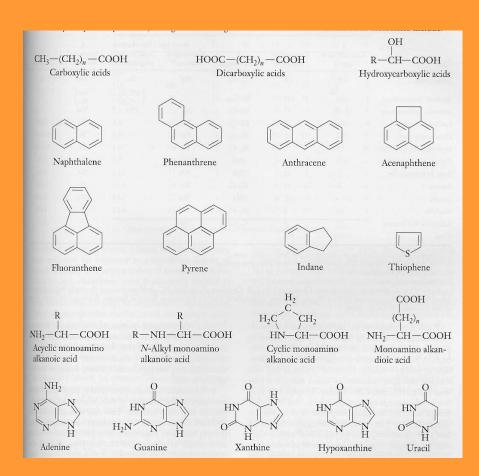
- More than 400 organics compounds identified in meteorites
- All of non-biogenic, preterrestrial origin, but some with pre-biotic relevance

(aminoacids of Murchinson & Orgueil L>D chirality)

 many organics never hotter than 200-300K otherwise it would not exists in carbonaceous chondrites

#### Hydration Effects:

 Many chondrites contain signatures from hydration (chemistry modification due to presence of water – also in liquid form, inclusion of water molecules in mineral lattice)



→ Obs. indications for water ice in the asteroid belt: water ice absorption in Themis, main belt comets

#### **Chronology with Meteorites**

- <u>Pre-requisite:</u> state/phase transition locks isotopic ratio in meteorite radioactive and stable nuclides are measurable
  - Number of daughter nuclides D<sub>t</sub> at time t

$$D_{t} = D_{0} + M_{0} - M_{t} = D_{0} + M_{t} (e^{\lambda t} - 1)$$
 (1)

 $D_0, M_0 =$  daughter (unknown), mother (measured) nuclides at ,locking' time

D<sub>t</sub>, M<sub>t</sub> = daughter, mother nuclides measured in lab

 $\lambda$  = decay time of isotope

Trick: find/measure stable isotope  $D_x$ :  $d D_x / dt = 0$ 

$$(D / D_x)_t = (D / D_x)_0 + (M / D_x)_t (e^{\lambda t} - 1)$$

Linear relation: y = I + x \* m  $\rightarrow$  determine m, i.e. age t of the probe

 $^{129}I \rightarrow ^{129}Xe, 1.7 10^{7} v$ 

$$t = 1 / \lambda \ln (1 + ((D / D_x)_t - (D / D_x)_0) / (M / D_x)_t)$$

Formation age = time of crystalisation

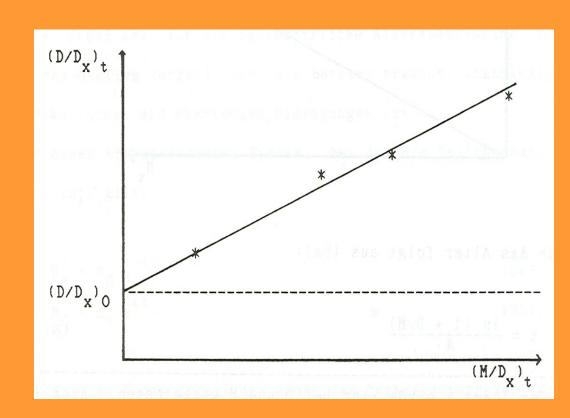
Radiation age = duration of high energy irradiation in space

Nuclides used: 
$${}^{87}\text{Rb} \rightarrow {}^{87}\text{Sr}, 4.9 \ 10^{10} \ \text{y}$$
  ${}^{187}\text{Re} \rightarrow {}^{187}\text{Os}, 5 \ 10^{10} \ \text{y}$   ${}^{40}\text{K} \rightarrow {}^{40}\text{Ar}, 1.25 \ 10^9 \ \text{y}$ 

# Age determination of meteorites

#### Recipe:

- measure radioactive isotopes "mother" & "daughter"
- plot linear relation
- determine slope  $m = \exp(\lambda t) 1$
- determine  $y_o = (D / Dx)o$
- calculate age



#### Solidification age of chondrites

- → 4.56 10<sup>9</sup> y +/-10<sup>7</sup> y (H-types)
- ingredients of solar system agglomerated quasi-simultaneously during a short time
- → many L-types heated within last 10<sup>9</sup> y (shock-heating)

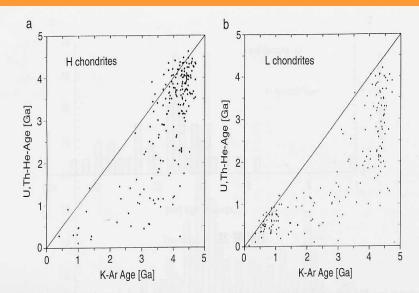
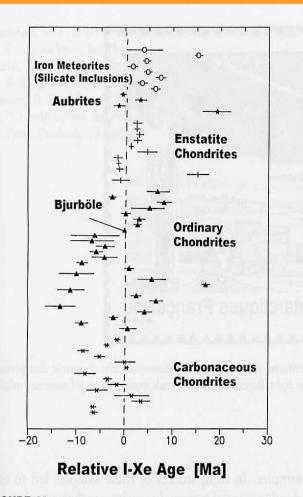


FIGURE 24 Gas retention ages of H and L chondrites. Data obtained from the U, Th–He and K–Ar methods are plotted against each other. The 45° line represents concordant ages. The very different trends indicate that the thermal histories of the two types of ordinary chondrites differ. The concordant long ages of H chondrites suggest that, in general, their parent body or bodies have remained thermally unaltered since they formed 4–4.5 Ga ago. The concordant short ages of L chondrites suggest that they were shock-heated in a major collision(s) 0.1–1.0 Ga ago. Nearly all discordant meteorites lie below the concordance lines because radiogenic <sup>40</sup>Ar.



**FIGURE 26** <sup>129</sup>I–<sup>129</sup>Xe formation ages for various sorts of chondrites, aubrites, and silicate portions of iron meteorites, relative to that of Bjurböle (older ages to the left and more recent ones to the right).

#### Cosmic ray exposure age

Meteorite being exposed to cosmic rays in space

- → ~100 million years (chondrites)
- → before they were included in larger body
- → iron meteorites last longer (IIIAB types may be produced by single massive impact event)

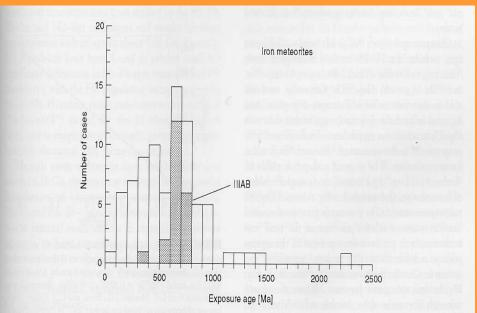


FIGURE 23 Cosmic ray exposure ages determined by the  ${}^{46}K^{-41}K$  method for iron meteorites. The group IIIAB irons, nearly all of which were apparently produced by a single, massive collision of their parent body 650  $\pm$  60 Ma ago, are depicted in the shaded region.

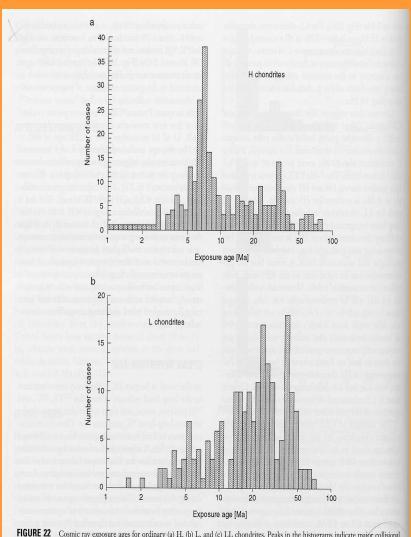


FIGURE 22 Cosmic ray exposure ages for ordinary (a) H, (b) L, and (c) LL chondrites. Peaks in the histograms indicate major collisional events on parent bodies that generated substantial proportions of meter-sized fragments (see Section V, B).

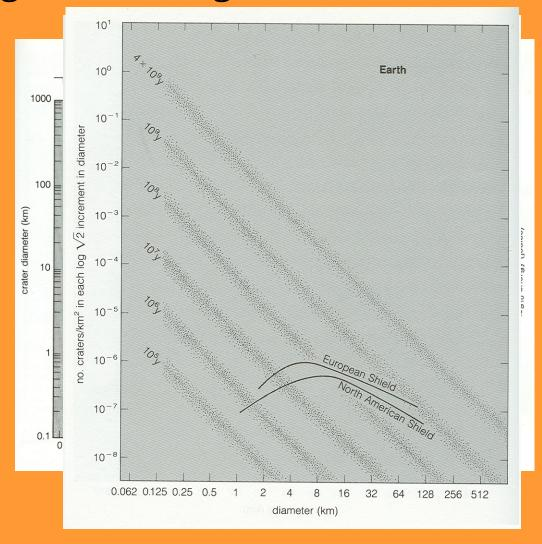
## **Dating of surface ages**

#### **Recipe:**

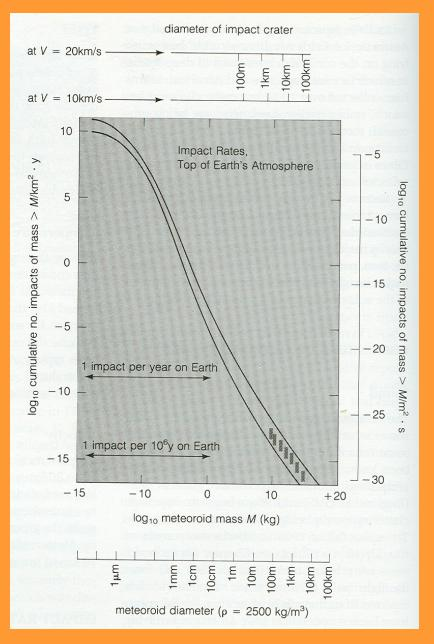
- count surface density of craters
- plot surface density versus diameter of craters
- compare with isochrone lines
- calibration of isochrone lines mostly from sample analysis of Apollo moon missions

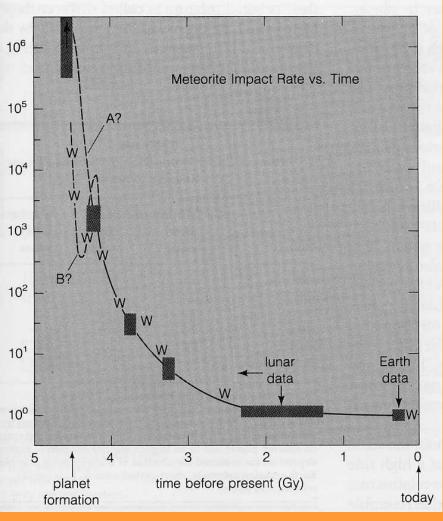
**Moon:** old surface modeled by early and late heavy bombardment

**Earth:** young surface due to tectonics, erosion, life



## **Cratering and planetary system formation**





# **Comets**

# Summary

- Elliptical-hyperbolic orbits
- Two reservoirs: short period comets & Oort cloud comets
- Dirty snowball nucleus, km size
- Main composition: water and silicates, some organics
- Solar composition, possibly primordial (frozen)



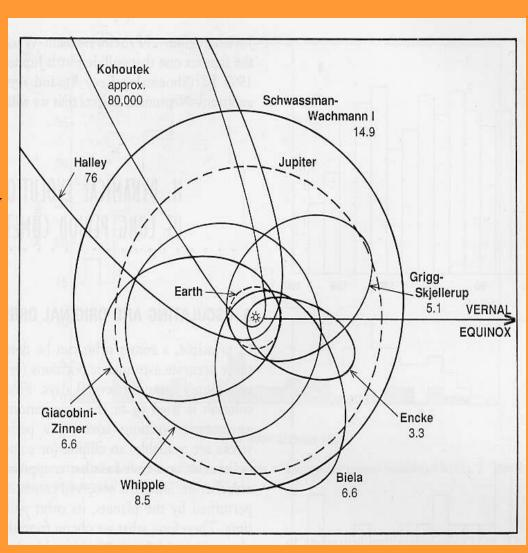
Comet Hale-Bopp with dust and ion tail

#### **Orbits**

- Forms: ellipse+hyperbola
   (parabola easy fit of the other two)
  - → no extreme hyperbola found (e >> 1; max. 1.005)
  - → all observed comets belong to the solar system, hyperbolas caused by non-gravitational forces (reaction forces due to outgassing when active close to the Sun)

#### Dynamical classes:

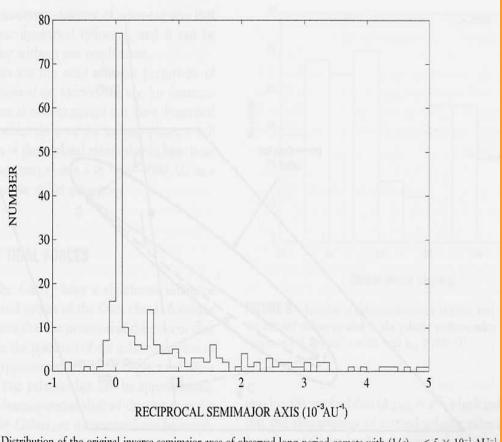
Short-period comets (P < 200 y)</li>
 Ecliptic oriented
 captured and dominated by Jupiter gravity (Jupiter family comets)
 ,old' comets (evolved)



Long-period comets (P > 200 y)isotropic distribution, highly eccentric distribution of inverse semi-major axis peaks for large distances from the Sun

 $\rightarrow$  Oort cloud of comets (10<sup>12</sup>) less evolved objects (new comets)

perturbations by stars & molecular clouds of our galaxy cause Oort comet to enter into the planetary system



Distribution of the original inverse semimajor axes of observed long-period comets with  $(1/a)_{orig} < 5 \times 10^{-3} \, \text{AU}^{-1}$ .

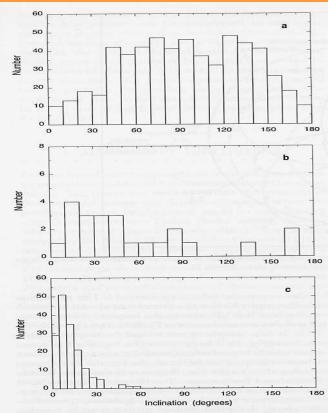


FIGURE 2 Inclination distributions of (a) long-period comets discovered after 1758 (the Kreutz family of sungrazing comets has been considered as a single comet, as well as C/1988F1 and C/ 1988I1, which move in similar orbits), (b) intermediate-period comets with 20 < P < 200 yr, and (c) short-period comets with  $P \le$ 

#### **Nature**

- Nucleus: dirty snowball that becomes active when getting close (<5 AU) to the Sun
  - Sizes: a few 100 m some 10 km(Wirtanen 600m) (Hale-Bopp 30km)
  - Shape: irregular with surface structures
  - Albedo: 1-5 %, darkest solar system objects
  - Rotation: a few hours (if measured)

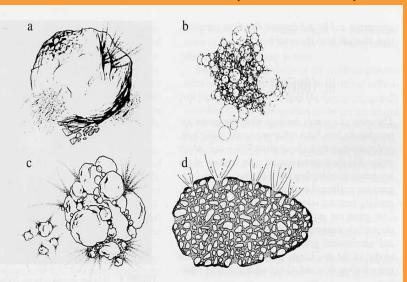


FIGURE 3 Four artist's concepts of suggested models for the structure of cometary nuclei: (a) the icy conglomerate model, (b) the fluffy aggregate model, (c) the primordial rubble pile, and (d) the icy-glue model. Evidence has continued to mount that the fluffy aggregate and the primordial rubble pile are the most likely representations of nucleus structure. All but model (d) were suggested prior to the Halley snacecraft encounters in 1986.

- Density: 0.1 1 g/cm³ (uncertain)
   very weak structure (10⁴ dyn/cm²)
- Different models for nuclei exist
  - Rubble pile (c)
  - Agglomerate with crust (d)



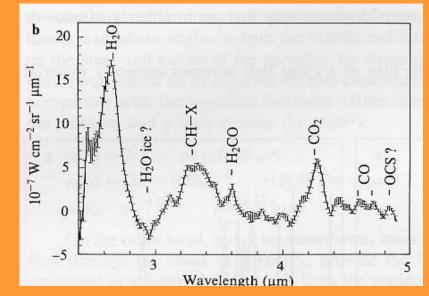
**FIGURE 2** A composite image of the nucleus of Comet P/Halley as photographed by the camera onboard the *Giotto* spacecraft on March 14, 1986. The Sun is located toward the left, 29° above the horizontal. Note the elongated and irregular shape of the nucleus, which has dimensions of 16 × 8 × 7 km. The heterogeneity of the irregular surface is well illustrated; several surface features can be seen, including active regions and hills. The smallest features that can be resolved are about 100 m across. (Courtesy of H. U. Keller, Max-Planck-Institut für Aeronomie.)



Coma: activity develops when nucleus is heated close to the Sun (on sunward side)

- Extension: 5 10<sup>4</sup>– 3 10<sup>6</sup> km
- Frozen ice sublimates to gas
  - H<sub>2</sub>O: ~80% ice
  - CO+CO<sub>2</sub>+H<sub>2</sub>CO: 4+3+2
     (distant activity to several 10 AU)
  - Lots of organics identified
- Embeded dust is accelerated by gas
  - Mass ratio gas:dust 0.1-10
  - Silicate (fosterite), CHON, metallic
  - crystalline (hot) & amorphous (cold) silicates → protosolar nebula got mixed up before comet formation
- Total production rates (gas, dust)
  - 10<sup>23</sup>-10<sup>32</sup> molecules/s (several 100 tons/s max)
    - → mass loss ~ 10000 revolutions life time in inner solar system
    - → continuous supply of comet required
- Crust formation: dust remains or falls back to surface
- Activity frequently localized

Activity comes from upper few cm-m of the nucleus, nucleus core remains at low temperature 40-80K)



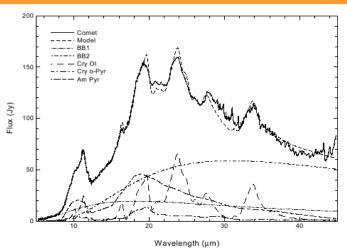


Fig. 2. ISO SWS spectrum of Comet Hale-Bopp at r = 2.8 AU, degraded to  $\Re$ = 500, compared with a five-component dust model: 280 K blackbody (BB1); 165 K blackbody (BB2); forsterite (Cry Ol 22%); orthopyroxene (Cry o-Pyr 8%); and amorphous pyroxene (Am Pyr 70%). From *Crovisier et al.* (2000).

TABLE I **Chemical Species Identified in Comets** 

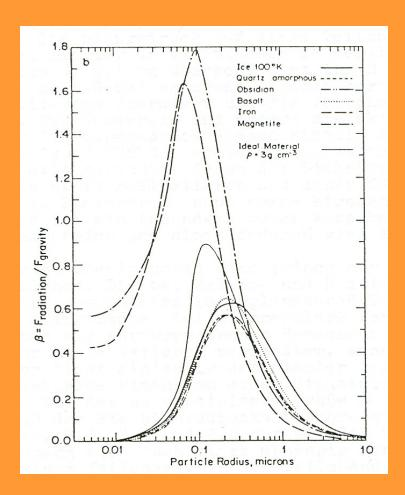
_	Official Operies facilities in comes											
	Identification by radio, microwave, IR, visual, and UV spectra											
Н	С	0	S	CO <sub>2</sub>	HDO	СНО	DCN	HNC	CO	CS	NH	OF
$C_2$	$^{12}C^{13}C$	CH	H <sub>4</sub> C <sub>2</sub> O <sub>2</sub>	<sup>13</sup> CN	H <sup>13</sup> CN	HC15N	OCS	$SO_2$	$S_2$	SO		
C <sub>3</sub>	$NH_2$	$H_2O$	НСООН	$C_2H_2$	H <sub>2</sub> S	H <sub>2</sub> CS	HNCO	$\mathrm{CH}_4$	HCO	CN	$HC_iN$	Na
NH;	H <sub>2</sub> CO	HCN	CH <sub>3</sub> OH	CH <sub>3</sub> CN	HC <sub>3</sub> N	NH <sub>2</sub> CHO	$C_2H_6$					
C <sup>+</sup>	CO+	CH+	CN+	HCO+	$CO_2^+$	$\mathrm{H_2O^+}$	$H_2S^+$	$N_2^+$	$H_3O^+$			
				1	Identificatio	n by mass spec	tra					
Mass	Ions			Neutrals								
1	H <sup>+</sup>											
12	C+											
13	CH+											
14	$\mathrm{CH}_2^+$	$N^+$										
15	$CH_3^+$	NH+										
16	$O^+$	CH‡	$NH_2^+$									
17	$OH^+$	$NH_{\mathfrak{f}}^{+}$	CH <sub>5</sub>									
18	$H_2O^+$	NH;		H <sub>2</sub> O								
19	$H_3O^+$											
23	Na <sup>+</sup>											
28				CO	N <sub>2</sub> ?	C <sub>2</sub> H <sub>4</sub> ?						
30				H <sub>2</sub> CO								
31	$H_3CO^+$											
35	$H_3S^+$											
36	$C_i^+$											
37	$C_3H^+$											
39	$C_3H_3^+$											
44				CO,								

TABLE II Identified Interstellar Molecules in the Gas Phase

H <sub>2</sub>	C <sub>2</sub>	CO	CS	NaCl*	HCl	SiO	SiS
AlCl <sup>a</sup>	KCl <sup>a</sup>	PN	AlF <sup>a</sup>	SiN <sup>a</sup>	$SiH^b$	$\mathrm{HF}^b$	
H <sub>2</sub> O	SO <sub>2</sub>	H <sub>2</sub> S	OCS	HNO	$C_{i}^{a}$	HCN	$C_2O$
HNC	$SiC_2$	NH <sub>2</sub>	N <sub>2</sub> O	MgNC <sup>a</sup>	MgCN <sup>a</sup>	NaCN <sup>a</sup>	
NH <sub>3</sub>	HC <sub>2</sub> H	C <sub>3</sub> O	HNCO	HNCS	C <sub>3</sub> S	H <sub>2</sub> CO	H <sub>2</sub> CS
c-C <sub>3</sub> H	l-C <sub>i</sub> H	HCCN	H <sub>2</sub> CN				
CH <sub>4</sub>	SiH <sub>4</sub> <sup>a</sup>	$C_{s}^{a}$	HC <sub>3</sub> N	C <sub>4</sub> Si <sup>a</sup>	ОНСНО	H <sub>2</sub> CNH	CH <sub>2</sub> CC
H <sub>2</sub> NCN	CH <sub>2</sub> CO	$C_3H_2$	HCCNC	HNCCC			
H,CNC	CH <sub>3</sub> CN	NH <sub>2</sub> CHO	CHC <sub>2</sub> HO	$H_2C_2H_2^a$	CH <sub>i</sub> OH	CH <sub>2</sub> C <sub>3</sub>	CH <sub>3</sub> SH
HC <sub>5</sub> N	CH <sub>3</sub> C <sub>2</sub> H	CH <sub>3</sub> CHO	CH2CHCN	H <sub>3</sub> CNH <sub>2</sub>	c-CH <sub>3</sub> OCH <sub>2</sub>		
$CH_3C_3N$	CH <sub>3</sub> OOCH	CH <sub>3</sub> COOH	CH <sub>3</sub> C <sub>3</sub> N	$C_7H^a$	$C_2H_6$		
HC <sub>7</sub> N	CH <sub>3</sub> C <sub>4</sub> H	CH <sub>3</sub> CH <sub>2</sub> CN	CH <sub>3</sub> CH <sub>2</sub> OH	CH <sub>3</sub> OCH <sub>3</sub>	$C_3H^a$		
$CH_3C_5N^\hbar$	(CH <sub>3</sub> ) <sub>2</sub> CO						
HC <sub>9</sub> N							
HC <sub>11</sub> N							
$(C_2H_5)_2O$							
CH+	SO <sup>+</sup>	CO+					
HCO+	$HN_2^+$	HOC+	HCS <sup>+</sup>	$H_2D^{+b}$	$H_{j}^{+}$		
HCNH+	H <sub>3</sub> O <sup>+</sup>	HOCO+					
CH <sub>3</sub> NH <sup>+</sup>							
ОН	CH	CN	NO	NS	NH	SO	CP <sup>z</sup>
SiC*							
HCO	C <sub>2</sub> S	C <sub>2</sub> H	CH <sub>2</sub>				
C <sub>3</sub> N							
C <sub>4</sub> H	CH <sub>2</sub> CN						
C <sub>5</sub> H							
C <sub>6</sub> H							

<sup>&</sup>lt;sup>a</sup> Detection only in the envelopes around evolved stars. <sup>b</sup> Claimed but not yet confirmed.

- <u>Dust Tail:</u> dust particles removed from coma by solar radiation pressure
  - Dust sizes: 0.01-100 μm
    - → radiation pressure (strong hyperbolic orbits are possible)






FIGURE 6 A suspected cometary interplanetary dust particle. The IDP is a highly porous, apparently random collection of submicron silicate grains embedded in a carbonaceous matrix. The voids in the IDP may have once been filled with cometary ices. (Courtesy of D. Brownlee, University of Washington.)

#### **Dust particle motion**

$$\underline{F}_{total} = \underline{F}_{grav} + \underline{F}_{rad} = ma \ \underline{e}_{r}$$

$$\underline{\mathbf{F}}_{\text{grav}} = -\gamma \mathbf{m} \mathbf{M}/\mathbf{r}^2 \ \underline{\mathbf{e}}_{\text{r}}$$

$$\underline{F}_{rad} = LA/4\pi cr^2 Q \underline{e}_r$$

 $\rightarrow$  ma  $\underline{\mathbf{e}}_{r}$  = -γmM/r<sup>2</sup>  $\underline{\mathbf{e}}_{r}$  + LA/4 $\pi$ cr<sup>2</sup> Q  $\underline{\mathbf{e}}_{r}$ 

$$= \underline{\mathbf{F}}_{\text{grav}} \left( \mathbf{1} - \mathbf{\beta} \right)$$

with

# ß = LA/4πcQγmM

(radiation pressure coefficient)

 $\underline{F}_{grav}$  = gravity force

 $\underline{F}_{rad}$  = radiation pressure force

a = total aceleration

m = mass of dust particle

M = mass of the Sun

 $\gamma$  = gravity constant

r = distance of the particle from the Sun

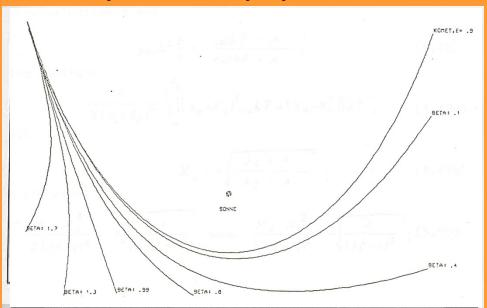
L = luminosity of the Sun

A = cross section of the particle

c = velocity of light

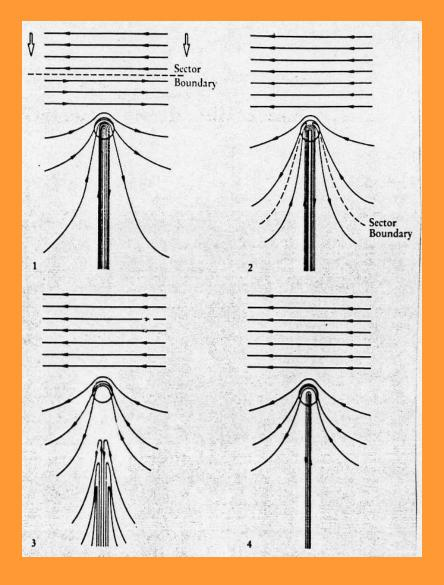
Q = radiation pressure efficiency

- equation of motion as for gravity
- reduced (even repulsive) effective force in radial direction (Kepler motion)
- recipe for calculating the dust tail geometry
  - calculate comet orbit
  - calculate dust particle orbit
  - calculate difference
  - → synchrones & syndynes



a = unit vector in radial direction to the particle

 <u>Ion Tail:</u> ionized gas removed by magnetic field of solar wind



#### **Composition**

- Close to solar composition except for volatile elements
- Isotopic composition clearly solar
  - → comets are born in solar system

Table 15.3 Elemental Abundances in Comet Halley, CI-Chondrites, and the Solar Photosphere a

Element	Com	et P/Halley	CI-	Solar	
Sight of many	Dust	Dust & Ice	Chondrites	Photosphere	
H	2025	4062	520	2.63×10 <sup>6</sup>	
C	814	1010	74	933	
N	42	95	5.9	245	
0	890	2040	748	1950	
Na	10	10	5.61	5.62	
Mg	100	100	100	100	
Al	6.8	6.8	8.32	7.76	
Si	185	185	97.7	93.3	
S	72	72	43.7	42.7	
K	0.2	0.2	0.363	0.347	
Ca	6.3	6.3	6.31	6.03	
Ti	0.4	0.4	0.234	0.288	
Cr	0.9	0.9	1.32	1.23	
Mn	0.5	0.5	0.912	0.646	
Fe	52	52	83.2	85.1	
Co	0.3	0.3	0.224	0.219	
Ni	4.1	4.1	4.90	4.68	

a atoms/100 Mg

Note: see also Table 3.5 for solar photospheric abundances and Tables 2.1 and 16.9 for abundances on CI-chondrites

Sources: Jessberger, E. K., & Kissel, J., 1991, in Comets in the post-Halley era (Newburn, R., Neugebauer, M., & Rahe, J., eds.), Kluwer Acad. Publ., Dortrecht, The Netherlands, Vol. 2, pp. 1075–1092. Mumma, M. J., Weissman, P. R., & Stern, S. A., in Protostars & planets III (Levy, E. H., & Lunine, J. I., eds.) Univ. of Arizona Press, Tucson, 1177–1252.

Table 15.4 Relative Abundances in P/Halley (by Number)

Molecule	Abundance	Molecule	Abundance	Molecule	Abundance
H <sub>2</sub> O	100	H <sub>2</sub> CO	0-5	N <sub>2</sub>	~0.02
CH <sub>4</sub>	0-2	CH₃OH	~1	NH <sub>3</sub>	1-2
CO	7-8	OCS	<7	HCN	≤0.1
CO <sub>2</sub>	3	CS <sub>2</sub>	1	SO <sub>2</sub>	< 0.002

Isotopic ratios suggest that cometary material is homemade, i.e. typical for the solar system

TABLE V
Isotopic Ratios in Comets and Other Reservoirs

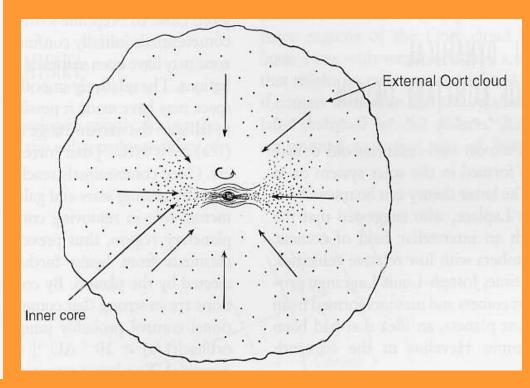
Species	Solar system	Interstellar matter	Comets
D/H	1 to 2 × 10 <sup>-5</sup>	$1.5 \times 10^{-5}$	$3.2 \times 10^{-4s}$
D/H		10 <sup>-4</sup> to 10 <sup>-2b</sup>	1.9 to 3.5 $\times$ 10 <sup>-4c</sup>
<sup>12</sup> C/ <sup>13</sup> C	89	43 ± 4 <sup>d</sup>	95 ± 12°
<sup>12</sup> C/ <sup>13</sup> C		$65 \pm 20^{f}$	70 to 130#
<sup>12</sup> C/ <sup>13</sup> C		12 to 110 <sup>b</sup>	10 to 1,000 <sup>h</sup>
14N/15N	272	≈400 <sup>f</sup>	>200°
16O/18O	498	≈400 <sup>f</sup>	493*
<sup>24</sup> Mg/ <sup>25</sup> Mg	7.8		Variable <sup>h</sup>
<sup>25</sup> Mg/ <sup>26</sup> Mg	0.9		<2h
<sup>32</sup> S/ <sup>34</sup> S	22.6		22h
<sup>56</sup> Fe/ <sup>54</sup> Fe	15.8		15 <sup>h</sup>

<sup>&</sup>lt;sup>a</sup> From in situ mass spectrometry of Comet Halley coma.

#### **Origin**

#### Two sources:

- Short-period comets: Kuiper Belt
- Oort comets: Jupiter-Neptune
   region and scattered to outer/inner
   solar system during early phase of
   the solar system
   contributed to early bombardment



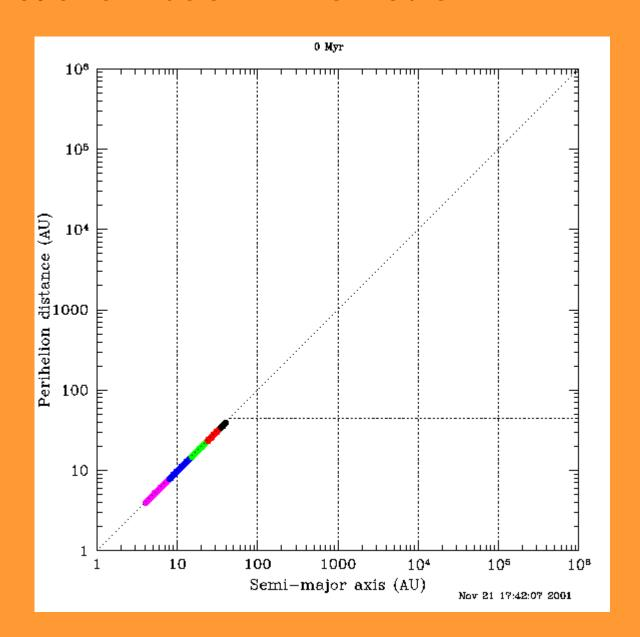
<sup>&</sup>lt;sup>b</sup> Range of observed values in dense ISM clouds.

<sup>&</sup>lt;sup>c</sup> From radio wavelength spectra of HDO in Comet Hyakutake.

<sup>&</sup>lt;sup>d</sup> From visual spectra.

#### **Oort Cloud formation – The movie**

- <u>Start:</u> planetesimals in planetary disk between Jupiter and Neptune
- <u>Clean-up:</u> by gravitational scattering of gas giants
- Thermalization: through galactic neighbourhood
- Return of Oort
  Cloud comet: through scattering by galactic neighbourhood



# **Edgeworth-Kuiper Belt**

### Summary

- Orbits mostly between 35-50 AU
- Large population, with little total mass
- Collision signatures (double objects, size distribution, collision family)
- Icy objects (water, methane) with max radius of order 1000km
- Processed surface: collision, high-energy radiation, activity
- Reservoir for short-period comets

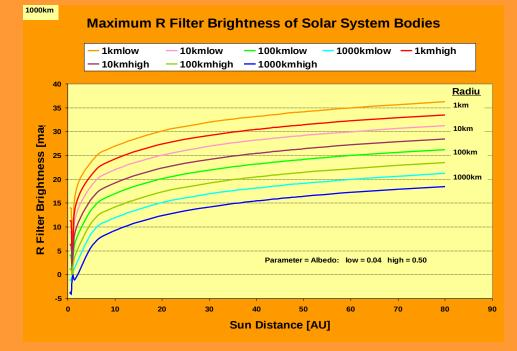
#### **General**

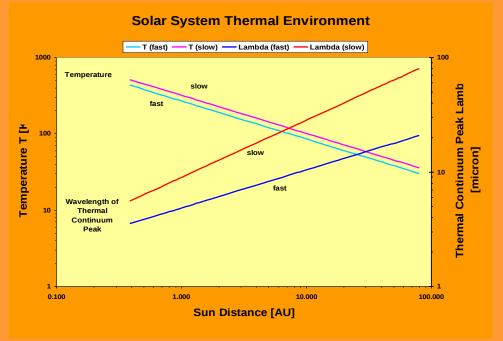
#### Definition and history:

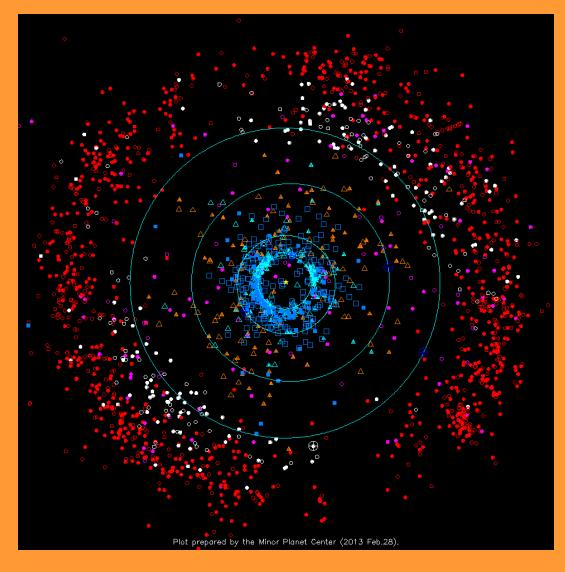
- Orbits with semi-major axes larger than Neptune orbit
   Transneptunian Objects (TNOs = EKBOs)
- Speculated 1938 (Edgeworth) and 1950 (Kuiper)
- First object discovered in 1930(Pluto), more in 1992 (1992 QB1)
- − ~1500 TNOs discovered so far

#### Brightness:

- 20-28mag and fainter
- slow moving
- Discovered in wide and deep survey
- T ~ 40K → thermal emision in submm radio range








- Cubiwanos
- **Plutinos** 
  - ShortP.
- Comets Centaurs
- Scattered

The Transneptunian Region and ist dynamical Population



# **Dynamical Classification**

Plutinos: a ~ 39 AUe ~ 0.1 - 0.3

→2:3 resonance with Neptune

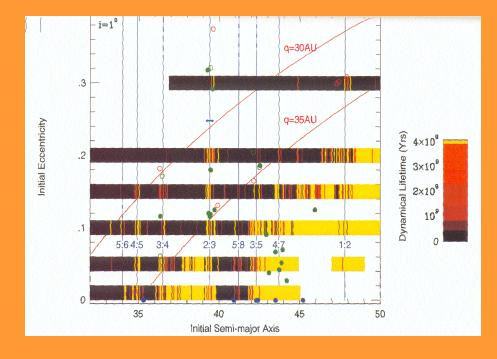
- Cubewanos: a ~ 40 46 AU(classical disk) e < 0.1</li>
- → outside of planet resonance
- Scattered Disk:

Centaurs:

Jupiter .... Neptune

- → "eccentric" KB members no resonance beyond 2:1 ~ 50 AU
- Detached Disk:

a > 50 AU & q > 50AU



- Plutinos, Cubewanos, detached disk objects are in dynamically stable orbits
- Scattered disk will have encounters with planets (Neptune)
- Centaurs are transfered from EKB to inner solar system within  $\sim 10 \ 10^6 \ y$
- → short-period comets

#### **Population Density and Total Mass**

• <u>Population density:</u> see table

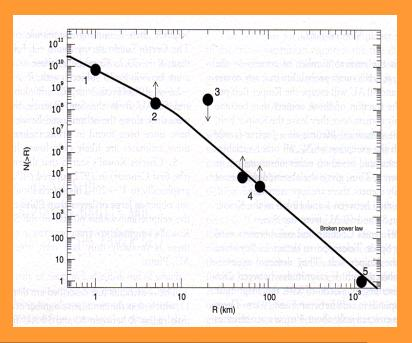
Size distribution = mixture from formation and evolution

Slope change for smaller radii

→ Size distribution gets dominated by collision products

more than 10 double TNOs found

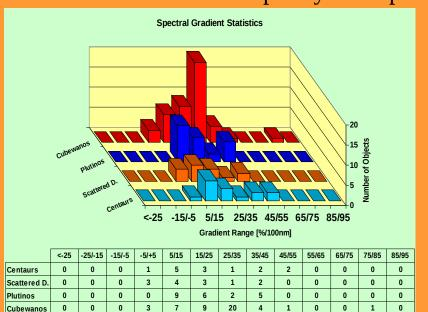
- → produced by large impacts
- <u>Total mass:</u> 0.15 Earth masses (with radius > 100km)



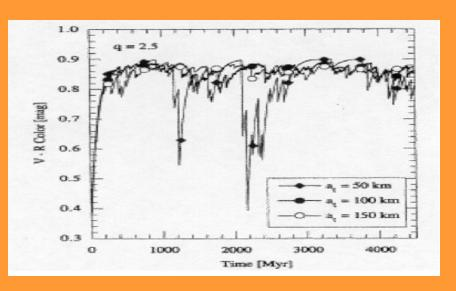
Limit.	Surface	TNOs	Approx.
R Mag.	Density	I n KB	Radius
[mag]	[deg <sup>-2</sup> ]	< 50 AU	[km]
< 24	2.7	27000	110
< 26	33	330000	45
< 28	390	3900000	20

#### **Physical Properties**

- <u>Size&Shape:</u> 50-1200km radius
  Pluto = 2nd largest TNO
  large ones spherical, smaller ones asymmetric
- Albedo: dark (5%) medium (15%)
   (except when active: >30%)
- Spectrum: some have strong reddening
  - → caused by high-energy radiation others are neutral compared to Sun
  - → due to impact resurfacing or recondensation of temporary atmosphere

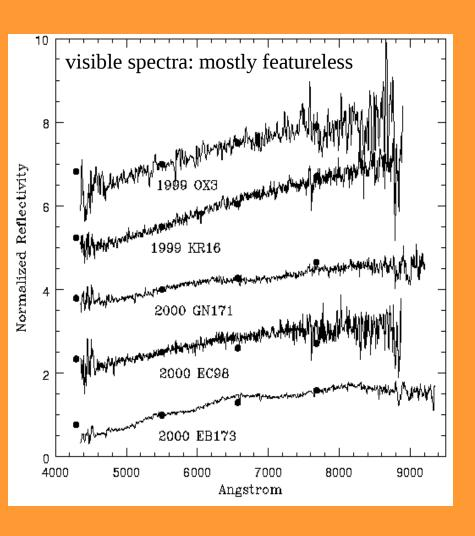


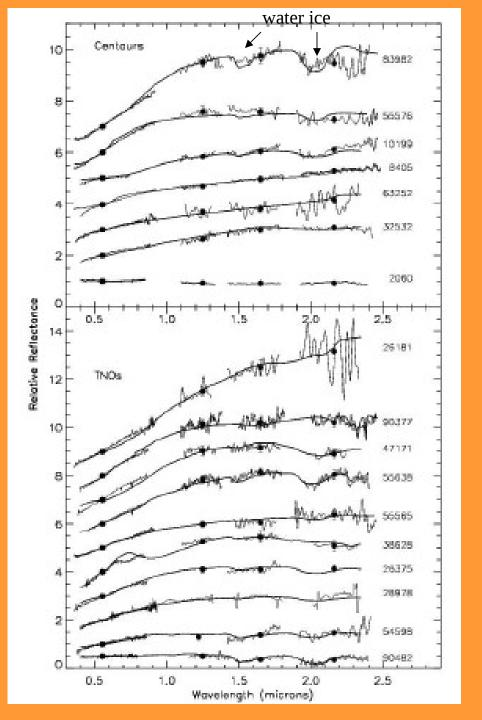
Obj ect	Radius [km]	Albedo
Pluto	1150	0.5-0.6
Charon	590	0.3-0.35
1993SC	160	0.02
1996TL66	320	0.03
2000WR106	450	0.07
Chiron	180	0.15
Pholus	190	0.04
Chariklo	300	0.045



Simulation of reddening changes

- <u>Surface chemistry:</u> some with water/methane ice absorption,
- One case of hydrated silicate dedected → surprise liquid water ?





#### Pluto & Charon (since 1978)

- Orbit: stable in past, chaotic after  $\sim 2\ 10^7\ y$  Size: 1200/600km radius, 2<sup>nd</sup> largest TNO

- Density:  $\sim 1.9 \text{ g/cm}^3 \text{ (high!} \rightarrow \text{ not only ices)}$ 


- Charon synchronous to Pluto orbit (6.4d)

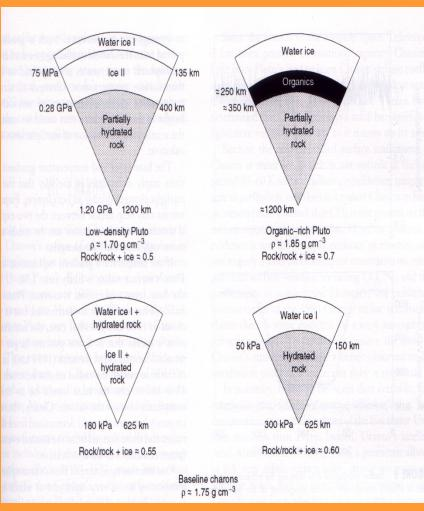
- Albedo: P:0.4-0.6; C:0.3-0.35

- Colours: P = red, C = neutral

- Atmosphere: around perihelion for Pluto temporary nature → resurfacing

- Surface: P: CH<sub>4</sub>, N<sub>2</sub>, CO T ~ 45-60K patchy
C: H<sub>2</sub>O, little CH<sub>4</sub> more uniform?





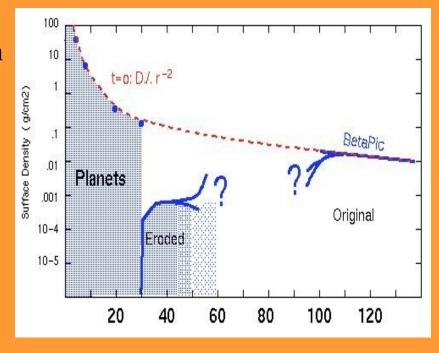
#### (1) Kuiper Belt formation:

- presence of Pluto puts modelling constraint Try to make Pluto via accretion from 1m-1km size bodies at 40 AU distance
- → more 1000-10000 Earth masses needed in Kuiper Belt region
- → More than one Pluto is formed (Eris & Sedna & Triton)

#### (2) Missing mass problem: mass surface density of outer planetary system ~ r<sup>-2</sup> in giant planet region present Kuiper Belt drop by factor 10<sup>2</sup>-10<sup>3</sup>

(1)+(2) → originally, the Kuiper Belt may have been massive and may have matched the extension of the mass surface density function





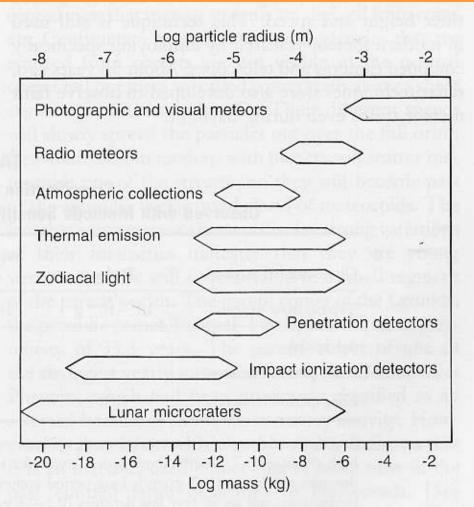
# **Interplanetary Dust**

# Summary

- Interplanetary dust cloud in inner solar system
- Sources: cometary dust and collision in asteroid belts
- Short lifetimes → continuous replenishing

#### **Appearance & Detection**

- Zodiacal light: visible close to the horizon as diffuse light before/after sunrise/set
  - dust disk around the Sun, ecliptic oriented
  - Sun illuminated micron-size dust
- Meteors: trails of excited mostly atmospheric molecules in entry channel of mm-cm size dust, 120-60km height
- Other detection techniques: see schematics



**FIGURE 3** Comparison of meteoroid sizes and masses covered by different observational methods.



**FIGURE 4** An unusually strong meteor shower (Leonid) was observed on 17 November 1966. The meteor trails seem to radiate from the constellation Leo.



**FIGURE 1** Cone of zodiacal light seen in the west one hour after sunset. The ecliptic plane is delineated by Venus at the top of the cone and the crescent moon just above the horizon. (Courtesy of C. Leinert.)

Zodiacal light

Leonid meteor stream

- Meteor streams: enhanced meteor activity with trails converging to the same apparent point in the sky (radiant, meteor streams are named after radiants)
  - Orbits of meteors in stream similar to comets
  - Trails of dust along cometary orbits
    - → Dust particles from comets
    - → Earth passage through trails causes meteor streams

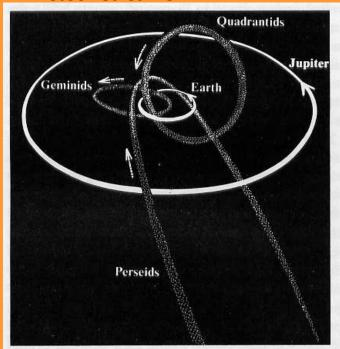


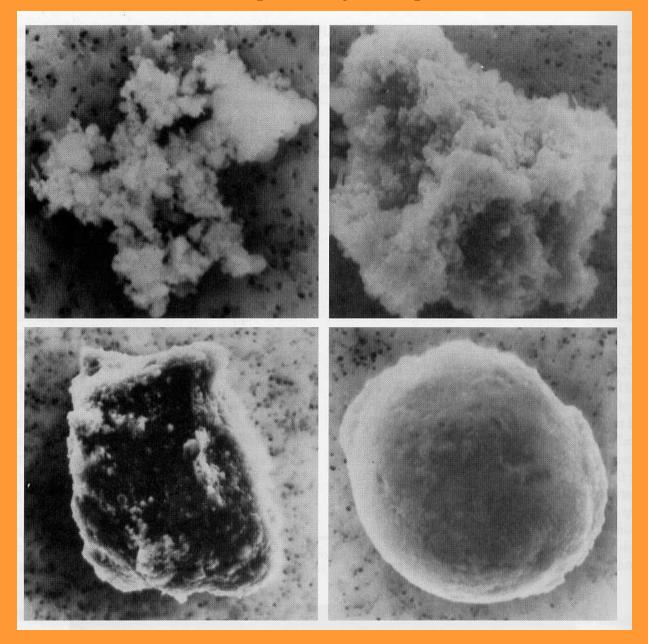
TABLE II

Major Meteor Showers, Date of Shower Maximum, Radiant in Celestial Coordinates (Right Ascension, RA, and Declination, DEC, in Degrees), Geocentric Speed (km/s), Maximum Hourly Rate, and Parent Objects (If Known, Short-Period Comets Are Indicated by P/)\*

		Ra	diant			Parent object	
Name	Date	RA	DEC	Speed	Rate		
Quadrantids	Jan. 3	230	+49	42	140	dill samules are same	
April Lyrids	Apr. 22	271	+34	48	10	Comet 1861 I Thatcher	
Eta Aquarids	May 3	336	-2	66	30	P/Halley	
June Lyrids	June 16	278	+35	31	10		
S. Delta Aquarids	July 29	333	-17	41	30		
Alpha Capricornids	July 30	307	-10	23	30	P/Honda-Mrkos-Pajdusakova	
S. Iota Aquarids	Aug. 5	333	-15	34	15		
N. Delta Aquarids	Aug. 12	339	-5	42	20		
Perseids	Aug. 12	46	+57	59	400 (1993)	P/Swift-Tuttle	
N. Iota Aquarids	Aug. 20	327	-6	31	15		
Aurigids	Sept. 1	84	+42	66	30	Comet 1911 II Kiess	
Giacobinids	Oct. 9	262	+54	20	10	P/Giacobini-Zinner	
Orionids	Oct. 21	95	+16	66	30	P/Halley	
Taurids	Nov. 3	51	+14	27	10	P/Encke	
Taurids	Nov. 13	58	+22	29	10	P/Encke	
Leonids	Nov. 17	152	+22	71	3000 (1966)	P/Tempel-Tuttle	
Geminids	Dec. 14	112	+33	34	70	Phaeton	
Ursids	Dec. 22	217	+76	33	20	P/Tuttle	

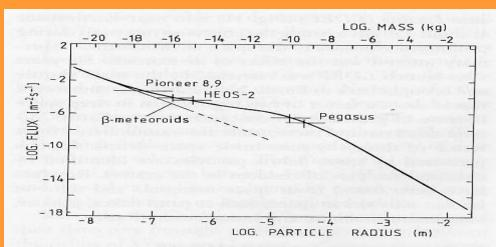
After A. F. Cook (1973). In "Evolutionary and Physical Properties of Meteoroids" (C. L. Hemenway, P. M. Millman, and A. F. Cook, eds.), pp. 183–192. NASA SP-319, National Aeronautics and Space Administration, Washington, D.C.

## Airborne collected interplanetary dust particles (IDPs)



#### **Physico-chemical properties**

- <u>Composition:</u> IDPs similar to chondrites for lighter stony elements, but enriched in rare earth elements
- <u>Sizes:</u> power laws with similar exponent
- Radial distribution: double peak distribution
  - Core population peaks at Sun
  - Distant population peaks in asteroid belt
  - → two sources for IPDs:
    - Comets (dust release by nucleus)
    - Asteroids (collisions)



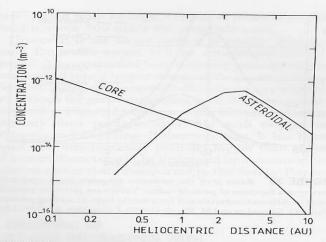
**FIGURE 10** Cumulative flux of interplanetary meteoroids on a spinning flat plate at 1 AU from the Sun. The solid line has been derived from lunar microcrater statistics and it is compared with satellite and spaceprobe measurements.

TABLE III

Average Elemental Composition
(All Major and Selected Minor and Trace
Elements) of Several Chondritic IDPs Is
Compared with C1 Chondrite Composition<sup>a</sup>

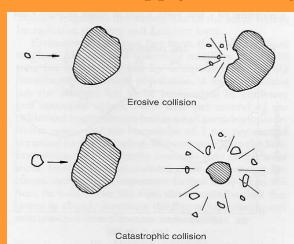
Element	C1	IDP	Variation	$T_{c}$
Mg	1,071,000	0.9	0.6-1.1	1067
Si	1,000,000	1.2	0.8-1.7	1311
Fe	900,000	1	1	1336
S	515,000	0.8	0.6-1.1	648
Al	84,900	1.4	0.8-2.3	1650
Ca	61,100	0.4	0.3-0.6	1518
Ni	49,300	1.3	1.0-1.7	1354
Cr	13,500	1.1	0.9-1.4	1277
Mn	9,550	1.1	0.8 - 1.6	1190
CI	5,240	3.6	2.8-4.6	863
K	3,770	2.2	2.0-2.5	1000
Ti	2,400	1.5	1.3-1.7	1549
Co	2,250	1.9	1.2-2.9	1351
Zn	1,260	1.4	1.1-1.8	660
Cu	522	2.8	1.9-4.2	1037
Ge	119	2.3	1.6-3.4	825
Se	62	2.2	1.6-3.0	684
Ga	38	2.9	2.1-3.9	918
Br	12	34	23-50	690

<sup>a</sup> The IDP abundances are normalized to iron (Fe) and to C1. C1 abundance is normalized to Si = 1,000,000 condensation temperatures  $T_c$  (°C). From E. K. Jessberger *et al.* (1992). *Earth Planet. Sci. Lett.* **112**, 91–99.

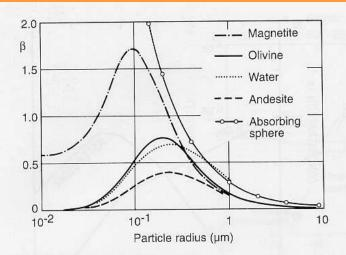


**FIGURE 19** Radial dependence of meteoroid concentrations for two main populations in interplanetary space according to Divine (1993). The values given refer to particles with masses  $> 10^{-6} \, \mathrm{g}$ . The zodiacal core population comprises particles of all sizes, whereas the asteroidal population comprises only big (>10<sup>-6</sup> g) particles.

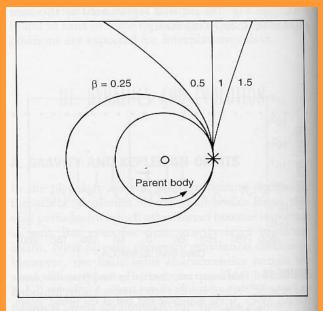
- <u>Lifetime of dust:</u> short lifetime ~ 1000-100000 y
  - Removal effects
    - Poynting-Robertson effect
       (IPDs either blown out of the solar system or spiraling into the Sun
  - Destruction effects
    - Collisions
    - Electrostatic disruption
    - Heating &evaporation
  - Continuous supply necessary!



**FIGURE 23** Schematics of meteoroid collisions in space. If the projectile is very small compared to the target particle, only a crater is formed in the bigger one. If the projectile exceeds a certain size limit the bigger particle is also shattered into many fragments. The transition from one type to the other is abrupt.



**FIGURE 20** Ratio  $\beta$  of the radiation pressure force over solar gravity as a function of particle radius. Values are given for particles made of different materials and for a totally light-absorbing particle. [From G. Schwehm and M. Rhode (1997). *J. Geophys.* **42**, 727–735.]

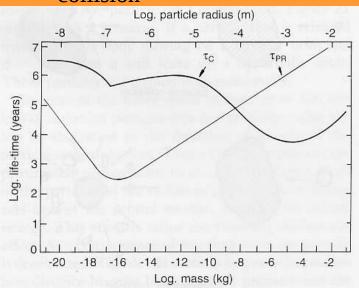


**FIGURE 21** Orbits of beta-meteoroids that were generated from a parent body at the position indicated by the asterisk.  $\beta$  values of differently sized fragments are indicated; big  $\beta$  values refer to small particles.

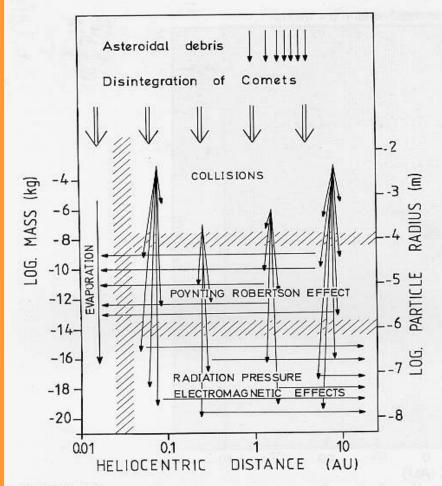
#### Mass flow of IDPs

#### Lifetime of IDPs

- radiation pressure
- collision



**FIGURE 25** Life-times of meteoroids in interplanetaray space with respect to destruction by collisions  $\tau_{\rm C}$  and transport to the Sun by the Poynting–Robertson effect  $\tau_{\rm PR}$  as a function of particle mass. The shorter the lifetime, the more effective is the process of removing particles out of the zodiacal cloud.



**FIGURE 28** Mass flow of meteoritic matter through the solar system. Most of the interplanetary dust is produced by collisions of larger meteoroids, which represent a reservoir continually being replenished by disintegration of comets or asteroids. Most of it is blown out of the solar system as submicron-sized grains. The remainder is lost by evaporation after being driven close to the Sun by the Poynting–Robertson effect. In addition to the flow of interplanetary matter shown, there is a flow of interstellar grains through the planetary system.

# Formation & Evolution of the Solar/Planetary System

## Summary

- Planetary system formed during/shortly after formation of the Sun
- Collapse of interstellar gas/dust cloud
- Disk formation by gas friction
- Cold disk to grow m size bodies and planetesimals
- Runaway grow of planets
- Clean-up by collision down-grinding, scattering, impacts (early & late heavy bombardment) and radiation pressure
- Atmosphere evolving from magma gas release and impacts
- Proto-planetary disk was full of organics including L/D aminoacids
- Sun will expand as red giant star to orbit of Mars

#### **Observational Indications**

- <u>Primitive asteroids, comets, TNOs:</u> primordial = remnants from formation period of planetary system (planetesimal state and before)
- For the Formation and its environment:
  - Environment: star forming regions
    - Dense interstellar clouds
  - Formation temperature: relatively cold
    - Organics in meteorites (T<300K)</li>
    - Not from cooled Sun material: deuterium is lost in nuclear reactions within 10<sup>6</sup> y D/H(giant planets)>>D/H(sun)
    - Isotopic ratios Sun to Meteorites/Comets identical (for heavier elements)
    - Mixing of H and He in Jupiter/Saturn as in Sun
  - Ingredients: stellar formation regions
    - Interstellar gas with most abundant elements H, He
    - Interstellar gas that can form volatile ices (H<sub>2</sub>O, CO, CO<sub>2</sub>, NH<sub>3</sub>, CH<sub>4</sub> etc.)
    - Interstellar dust, strongly shocked or enriched in supernova produced elements (diamonds=shocked C, <sup>26</sup>Mg from <sup>26</sup>Al in chondrites higher than in current neighbourhood)
  - Mass: > 1.02 solar mass

#### For the Formation time:

- Meteorites → 4.56 10<sup>9</sup> a
  - → not necessarily in present stellar neighbourhood, but probably in star cluster (Gallactic rotation and differential motion of stars, proper motion of the Sun)

#### • For formation time scales:

- Meteorites, i.e. cm→m size bodies +/-10 10<sup>6</sup> y around formation time
- Oldest impact craters (on moon) ~4.3 10<sup>9</sup> y
  - → planet (moon!) formation widely ,finished' within 100 10<sup>6</sup> y from chondrite formation
- For the typical size and geometry (some times during formation process):
  - Kuiper Belt extension ~ 50 AU at one time (maybe even smaller: Nice model and Neptune migration)
  - Ecliptic-orientation of planets and the belts and analogy to circumstellar disks and proplydes in star formation regions
    - →flat disk-shape geometry
  - Mass concentrated in Sun, angular momentum in planets

#### • Objects produced:

- Sun (star) 1 solar mass

Terrestrial planets
 10⁻⁵ solar mass

Gas giants
 10³ solar mass

Icy planetesimals and fragile comets
 10<sup>-3</sup> solar mass

# all appeared quasi-simultaneously

#### **Formation Scenario**

#### Step 1 - Protostellar collapse:

Jeans criterion for collapse of gas clouds: self-gravitation energy > thermal energy in cloud self-gravity ~ GM²/R ~ GMρR²
 (M,R = mass/radius of cloud, G = grav. Const) thermal energy ~ Mv₂² ~ k²MT² (vջ/T = speed of sound/temperature in cloud)

$$R = (\pi v_s^2/G\rho)^{1/2}$$
 (Jeans criterion)

→ from star forming regions:

$$R \sim 0.1 \text{ pc } (3 \ 10^{15} \text{ m}), T \sim 10 \text{K}$$

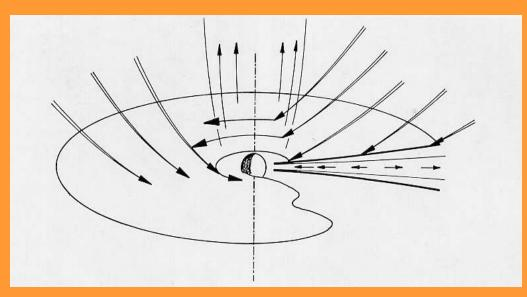
collapse time scale: t  $\sim$  R/v $_{s} \sim 10^{6} y$  min. mass involved for protosolar nebula  $\sim 1.02$  solar mass (Sun+planets)

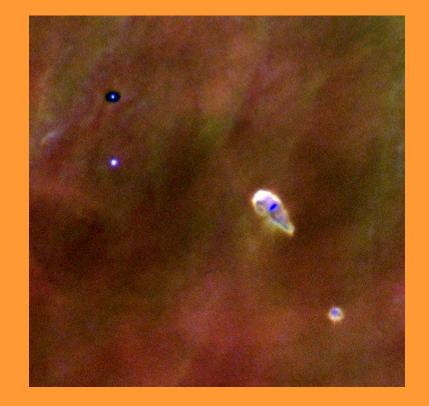


### • Step 2 – Disk formation:

- Radial collapse & conservation of angular momentum
  - →flat disk is formed

    Collapse along rotation axis of cloud continues, inside disk has to overcome centrifugal forces
  - →Angular momentum in disk is transformed into thermal energy via friction
  - → Heating, towards center stronger, i.e. more efficient friction, better angular momentum transfer
  - → Proto-sun forms in disk center





- Time scale:  $2 \cdot 10^7 \text{ y}$
- Most of mass in Sun
- − Disk thickness ~ 1/10 diameter
- Inner disk (~1 AU) is hot >1500K
   dust vaporizes, lighter molecules
   dissociates (not heavier ones)
   mass ~ 0.03 solar masses
- Outer disk (>2 AU) remains cool dust intact, more molecular gas

- Step 3 Growth of cm/m size grains (meteorites):
  - Inner disk: rapid cooling through IR radiation
    - → stony molecules crystallize rapidly to µm grains

Outer disk: gas freezes on dust grains

- → dust grains start to agglomerate

  dm/dt ~ a²vρ<sub>dust</sub> (a/ρ<sub>dust</sub> = radius/density of dust)

  v ~ speed of dust settling towards disk plane

  <u>Important:</u> works only for relative velocities of dust < 10 cm/s
- → dust aggregates only in dynamically cold disk

dynamically cold = dust grains have similar orbits (e,i), otherwise destruction by collision

- → dust sticking is supported by formation of inter-grain matrix through condensation and surface reactions of gas molecules
- → larger grains grow in very thin (out-of-plane) disk

Time scale:  $< 10^3$  orbits  $\sim 10^3 10^5$  y



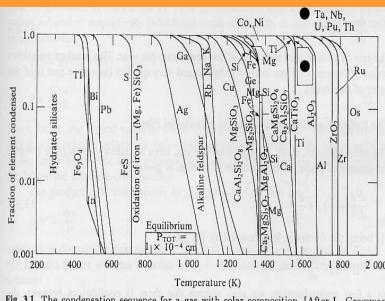


Fig. 3.1. The condensation sequence for a gas with solar composition. [After L. Grossman J.W. Larimer: Review of Geophysics and Space Physics 12, 71 (1974)]

### <u>Step 4 – Growth of planetesimals:</u>

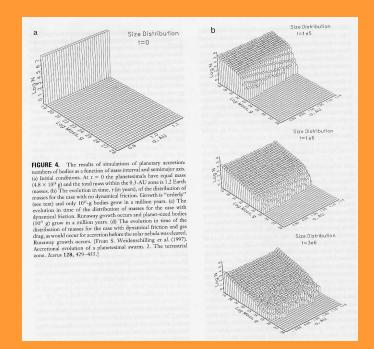
 continuous gentle collisions of m size bodies grow planetesimals (~1km size) sticking by self-gravity
 Time scale: similar to step 3

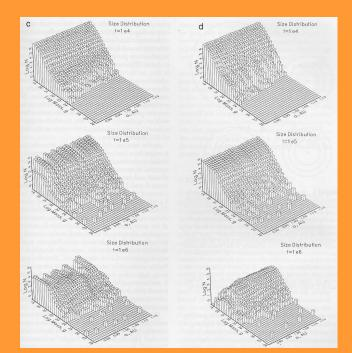
→ cold disk gets slightly ,excited 'due grav. interaction of planetesimals

• Step 5 — Runaway accretion of planets:

planetesimals continue to collide and grow
simulations → 10<sup>6</sup>-10<sup>7</sup> y few planet size bodies
form, random behaviour for distances of planets








## Step 6 – Disk clean-up:

- Proto-planets in environment of planetesimals, meteorites, dust and gas
   <u>all planets:</u> perturbation on orbits in neighbouring disk environment
  - → cold disk gets excited
  - → collisions more energetic, i.e. impacts and scattering of planetesimals occur
  - → planetesimal collisions causes down-grinding of objects to dust grain size
  - → dust removed by radiation pressure
  - → proto-planets grow further, disk looses mass towards Sun and outer solar system (interstellar space)

terrestrial planets: H<sub>2</sub>, He disk gas too hot and planet mass too small to allow accretion by condensation, only heavier molecule (H2O, CO2, CH4, NH3) can be accreted.

giant planets: Earth size protoplanet is capable of accreting H<sub>2</sub>, He gas since in colder environment

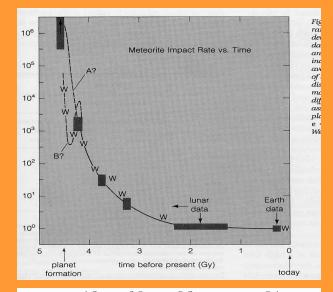
Time scale: 10<sup>7</sup>-10<sup>8</sup> y

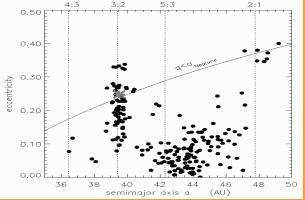


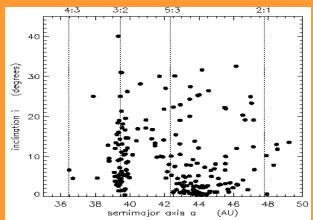
Debris disk around β Pictoris

#### • Some notes to step 6:

- Mass transfer/removal:
   clean-up of sphere of gravitational influence around orbit of planets
- Mass transfer through scattering is enormous Kuiper-Belt: several 1000 Earth masses closer to the Sun most likely even more inbound/outbound scattering occurs
  - → period of early & late heavy bombardment
- Transfer of angular momentum:
   scattering transfers angular momentum to planets
  - → planets can migrate away from original orbit
    - Mercury: collection of heavier material at larger distances
    - Excited Cubewano population in Kuiper Belt: objects with a>42AU have wider (a,e) and (a,i) distributions than expected from a simple collision environment
      - Excitation from swiping of Neptune resonance during outward migration of the planet
    - late heavy bombradment caused by excitement of Kuiper Belt due to 1:2 resonance crossing of Jupiter&Saturn



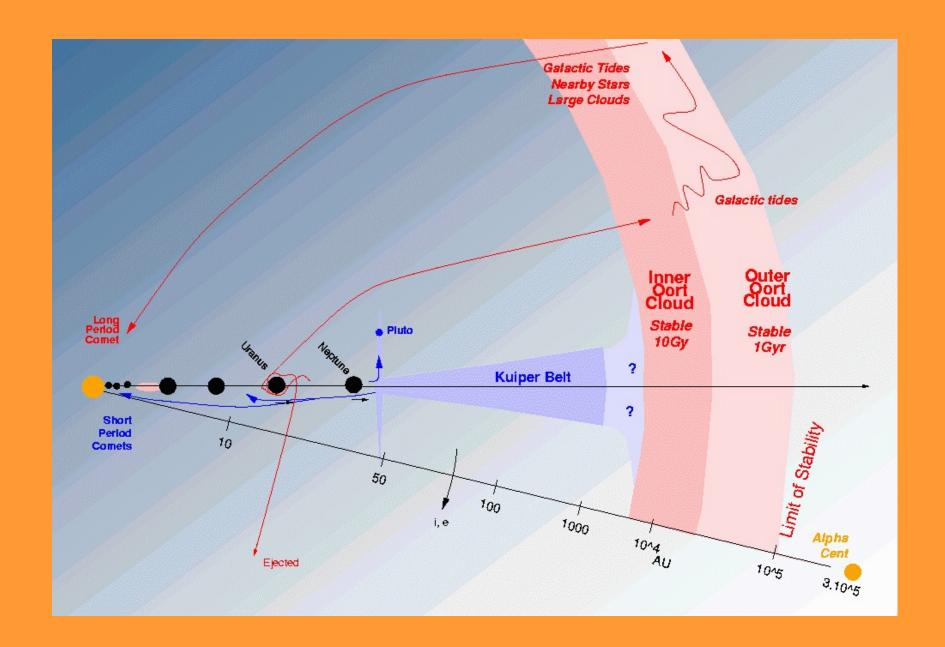




- Oort cloud formation:
   during period of disk clean-up scattering from region of gas giants towards outer solar system
  - → ,thermaliziation' of scattered comets by neighbouring stars and galactic molecular clouds
  - → distribution in spherical cloud at the edge of the solar system Arguments: ,temperature-tracer ices' present/absent in Oort cloud comets
  - → matches expected temperature range for formation in giant planet regions, Kuiper Belt too cold

#### End of the spectaculum:

 $\sim 4 \ 10^9 \ y \ from \ now$ 



# Planet Evolution (first 10<sup>9</sup> y)

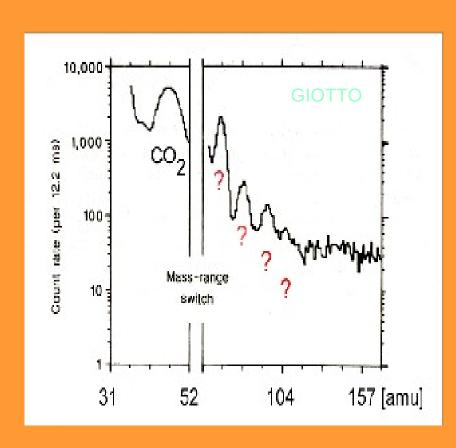
- <u>Heat-up by gravitational accretion:</u> planets get hot during accretion due to ,absorption' of impact / gravitational energy
  - → planet gets liquid, volatile molecules disappear to space or get distroyed in magma different density of metal and silicate materials causes differentiation
  - →iron-core formation, silicate at surface
- <u>Terrestrial planets:</u> cooling of silicate forms crust of terrestrial planets, vulcanism releases solved magma gases, heavy bombardment deliveres further volatile gases
  - → original atmosphere (reducing character) forms
- <u>Giant planets:</u> hot core is surrounded by dense H<sub>2</sub>/He atmosphere, i.e. efficient cooling of core, gets colder and solid again in parallel differentiation of gas atmosphere (H<sub>2</sub> fluid, He droplets)

# Planet Evolution (Scenarios for next 10<sup>10</sup> y)

- Some chaotic dynamics: planets may start migrating, colliding& scattering again
- <u>Sun becomes red giant:</u> photosphere growing to Mars orbit
  - → terrestrial planet will be gone
  - → gas giants will start evaporating their atmospheres

## **Bioastronomy in the Solar System**

- Life on Earth (difficult to detect from space)
- Comets contain water ice (in part source of terrestrial water?; imported during late heavy bombardment)
- Existence of liquid water (oceans)
   is possible in large KBOs (like Pluto)
- → KBO collision fragments = comets:
  - hence comets may contain relics from liquid phase
- Coma gas contains organicmolecules (organic polymers?)



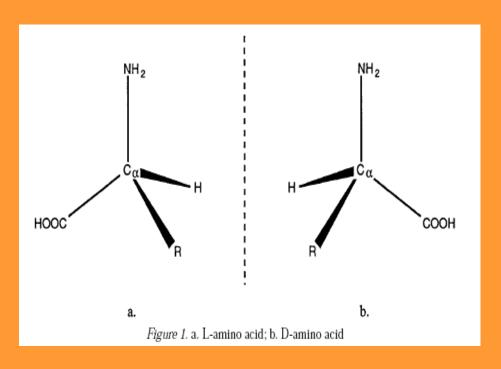
# **Bioastronomy in the Solar System**

- Dust contains lots of CHON particles (GIOTTO at Halley)
- CI chondrites are suspected to contain primordial material from the formation period of the Sun
- CI chondrites are suspected to originate from comets
- Aminoacids exist in interplanetary space, i.e. found in some CI chondrites
- Murchinson CI contains aminoacids in non-racemic mixture (more L type)



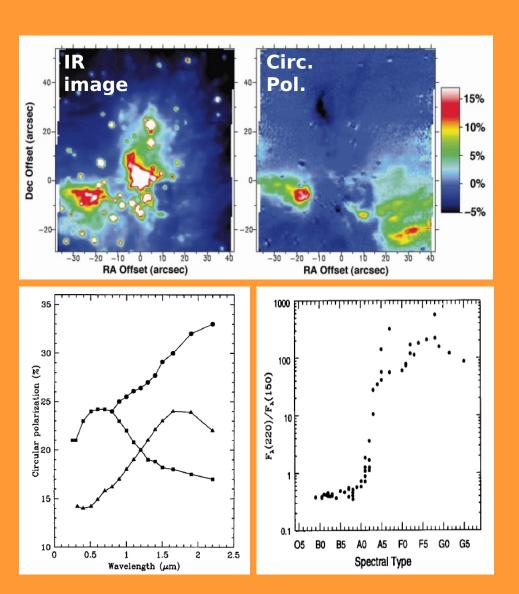
→ Comets might be seen as carrier and bringer of prebiotic material to Earth

## **Aminoacids: L and D Types**



- Aminoacids: important prerequisites for life formation on Earth
- Aminoacids come in two enantiomers: L and D type
- Terrestrial life built on L type aminoacids
- → Can this be produced in space?
- L and D aminoacids show different optical activity: left and right-handed polarization
- → Can this be used to detect them?

## **Polarized Light & Homochirality**



- High (17% level) circular
   polarization measured in Orion
   dust clouds (Bailey et al. 1998)
- Photolysis of L/D molecules is affected by circ. pol. light
- → more efficient process than any other terrestrial fractionation effect for chiral molecules
- Homochirality of aminoacids through circ. pol. UV radiation from dust reflected star light
- → most, but not all natural aminoacids on Earth are to be considered biogenic (Cref & Jorissen 2000)